

SAN FRANCISCO, SACRAMENTO, OAKLAND, SAN JOSE, STOCKTON, FRESNO, BAKERSFIELD. LOS ANGELES


BAY REGION, SANTA CLARA VALLEY, NAPA, VACA AND SONOMA VALLEYS

SACRAMENTO AND SAN JOAQUIN VALLEYS

COAST LINE

NOVEMBER, 1908

CHAS. S. FEE. JAS. HORSBURGH, Jr., Passenger Traffic Manager, General Passenger Agent, SAN FRANCISCO, CALIFORNIA. LOCAL TIME TABLES



SAN FRANCISCO, SACRAMENTO, OAKLAND, SAN JOSE, STOCKTON, FRESNO, BAKERSFIELD. LOS ANGELES

BAY REGION, SANTA CLARA VALLEY, NAPA, VACA AND SONOMA VALLEYS

SACRAMENTO AND SAN JOAQUIN VALLEYS

COAST LINE

NOVEMBER, 1908

CHAS, S. FEE. JAS. HORSBURGH, Jr., Passenger Traffic Manager, General Passenger Agent, SAN FRANCISCO, CALIFORNIA.

9 50°	SAN						w, s		ТΑ	CL	AR							тс),	05 PP	SUNSET SUNSET SOUNSET SOUNS ROUTES	AN J
les	STATIONS	32	_22	36		8 4	0 42	28	30	10	44	46	48	50	52-506	54	56		18 aily	60 Daily	CIF	ン
037749060690569486407	Lv, San Francisco (Third St.). Lv, South San Francisco. Lv, Millbrae. Lv, Enston Lv, Barton Lv, Bartingame. Lv, Bartingame. Lv, San Mateo. Lv, Belimont. Lv, Bersford. Lv, Redwood. Lv, Redwood. Lv, Redwood. Lv, Redwood. Lv, Redwood. Lv, Redwood. Lv, Pair Oaks. Lv, Mano Park Lv, Palo Aito. Lv, Manfold. Lv, Santz Clara. Lv, Santz Clara. Lv, Santz Glara.	6 57 7 01 7 07 7 10 7 25 7 21 7 25 7 34 7 39 7 39 7 39 7 34 7 46 7 52 8 00 8 05 6 8 10 8 10 8 25	THE COASTER	$\begin{array}{c} 8 & 20 \\ 8 & 37 \\ 8 & 47 \\ 8 & 50 \\ 8 & 54 \\ 9 & 00 \\ 9 & 06 \\ 9 & 90 \\ 9 & 17 \\ 9 & 22 \\ 9 & 17 \\ 9 & 22 \\ 9 & 17 \\ 9 & 22 \\ 9 & 33 \\ 9 & 47 \\ 1 & 9 & 51 \\ 9 & 51 \\ 9 & 51 \\ 1 & 0 & 5 \\ 10 & 05 \\ \end{array}$	9 00 10 10 11 11 9 31 11 9 44 11 9 53 1 11 9 53 1 11 9 53 1 11 10 04 1 10 04 1 10 20 10 10 10 20 10 10 20 10 10 20 10 10 20 10 10 20 10	40 11 57 11 01 12 05 12 06 12 10 12 11 12 12 11 12 12 14 12 20 12 23 12 23 12 36 12 38 12 53 12 53 12 53 12 02 1 15 1	57 015 0007 09 138 122 228 229 229 229 229 229 229 229 229 2	00 3 00 18 3 3 3 18 3 3 3 18 3 3 3 18 3 3 3 18 3 5 18 3 00 18 3 3 18 3 18 3 3 18	3 20 3 37 3 49 3 53 4 01 4 09 4 14 4 17 4 22 4 33 4 38 4 42 4 42 4 42 4 42 4 55	sunset express	4 20 4 37 4 48 4 51 4 59 5 06 5 11 5 14 5 18 5 31 5 36 5 46 5 55	5 25 5 29 5 41 5 46 5 50 5 54 5 55 6 05 6 14 6 20 6 25	5 20 5 56 6 05 6 08 6 22 6 35	5 25 5 51 5 56 6 04 6 12 6 17 6 20 6 24 6 34 6 39 6 49 6 55	15 40 5 57 6 005 6 007 6 10 6 14 6 237 6 322 6 37 6 455 7 01 7 12 7 20	6 00 a 6 20 f 6 24 6 29 6 33 6 41 6 44 6 48 f 6 53 6 53 6 56 7 05 7 05	66666677777777777888	30 47 55 55 55 55 55 7 00 04 9 9 20 22 5 20 22 5 22 5 33 4 6 51 5 6 6 10	8 Januarsze 8 229 8 Salaguarsze 8 229 8 Salaguarsze 8 25 8 Salaguarsze 8 25 9 20	$\begin{array}{cccccccccccccccccccccccccccccccccccc$		
-	SAN JOSE, SANTA	CLARA 33	A, MO	UNTA 37		W, P	ALO A	LTO, 1	AEDW	OOD,	SAN 9	27	EO, 5	51 SAN 1	23	53	55		BAY 59 1	31	21 I	
.4	Lv, Menlo Park. Lv, Redwood Lv, San Carlos Lv, Beresford Lv, Beresford Lv, Barlingame. Lv, Barlingame. Lv, Barlingame. Lv, San Bruno Lv, Millbrae. Lv, San Bruno STATIONS Lv. San Francisco (Third St.) Ar, Mayfield Lv, Mayfield Lv, Mayfield	Daily 5 00 5 06 5 06 5 06 5 12 5 16 5 16 5 17 5 35 5 5 21 1 5 5 25 5 5 35 5 5 35 5 5 56 6 5 42 5 5 56 6 00 6 04 6 09 6 13 6 30 36-530 Daily 8 20 9 35 9 35	Daily 5 5 5 5 5 5 5 5 5 5 5 5 5 5 5 5 5 6 6 6 6 6 7 35 5 6 7 35 5 6 7 35 5 38 6 040 11 40	Daily E \$ 6 00 : 6 15 : 6 22: 6 31 : 6 41 : 6 47 : 6 47 : 6 47 : 6 47 : 6 55 : 7 6 52 : 6 55 : 7 10 : 7 12 : 7 19 : 7 23 : 7 40 : 142 - 534 : Ex Sun 2 00 : 2 00 : 3 20 :	x Sun Ex 6 55 7 03 7 06 7 12 7 26 7 30 7 30 7 35 7 43 8 00 8 5 20 6 08 6 10 1 1 1 1 1 1 1 1 1 1 1 1 1	50 7 51 01 35 52 53 55 7 55 7 5	ity Dail 15 17 2 7 4 7 4 7 4 7 4 7 4 7 4 7 4 7 4	y Ex Sur 20 7 30 7 45 21 7 50 25 8 00 25 8 00 25 8 00 25 8 00 25 8 00 25 8 00 26 7 50 28 00 28 00 20 00 28 000 28 00 28 000 28 000 28 000 28 000 28 000 28 0	16 05 16 05 16 05 16 05 16 16 05 8 200 05 05 16 05 8 200 05 <td>9 10 9 31 9 35 9 40 9 53 9 57 10 08 10 25 5, MC</td> <td>10 25 EXAURESS ILL EXAURESS ILL EXAURESS</td> <td>11 10 11 34 11 44 11 57 12 30 VIST 10NS</td> <td>11 25 11 31 11 39 11 43 11 48 12 02 12 10 12 10 12 10 12 12 12 24 12 22 12 32 12 32 12 33 12 42 12 53 1 10 A, LC</td> <td>1 45 1 50 2 00 2 05 2 17 2 21 2 29 2 233 2 36 2 43 2 43 2 47 2 25 2 52 2 55 3 01 3 20 S G/ 4 5 5 6 2 6 2 6 2 6 2 5 6 2 6 2 6 2 6 2 6 2 6 2 6 2 6 2</td> <td>2 35 2 41 2 54 3 03 3 13 3 26 4 00 ATOS 0 7 8 0 7</td> <td>4 05 4 10 4 10 4 20 4 25 4 37 4 425 4 37 f 4 455 f 5 510 f 5 12 f 5 512 f 5 520 5 20 5 20 5 40 4 3 5 10 f 12 f 5 512 f 7 512 f 5 512 f 7 512 f</td> <td>55555555555555555555556666666666666666</td> <td>25 32 339 43 551 551 558 03 08 12 f 18 25 30 30 30 30 30 30 30 30 30 30 30 30 30</td> <td>6 00 6 05 6 15 6 20 6 27 6 31 6 34 6 37 6 34 6 42 6 42 6 42 6 42 6 42 6 42 7 00 7 09 7 13 7 30 49 53 5 1 1 9 56 5 1 9 56 7 1 9 7 13 7 7 13</td> <td>7 30 7 54 8 04 8 17 8 50 57-51 1 30 1 40 1 42</td> <td>10 30 HE COVATER 11 42 2230-231 2330-2310 2330-2310 2330-2310 2330-2310 2330-2310 2330-2310 2330-2310 2330-2310-2310 2330-2310 2330-2310 2330-2310-2310 2330-2310 2330-2310 2330-2310 2330-2310-2310 2330-2310 2330-2310 2330-2310 2330-2310-2310 2330-2310 2330-2310-2310 2330-2310 2330-2310 2330-2310 2330-2310-2310 2330-2310 2330-2310 2330-23100-2310 2330-2310 2330-23100-2310 2330-2310 2330-2310 2330-2310 2330-23100-2310 2330-2310 2330-23100-2310 2330-23100-23100-2300-2300-2300-2300-230</td> <td>541 551 551 551 555</td>	9 10 9 31 9 35 9 40 9 53 9 57 10 08 10 25 5, MC	10 25 EXAURESS ILL EXAURESS ILL EXAURESS	11 10 11 34 11 44 11 57 12 30 VIST 10NS	11 25 11 31 11 39 11 43 11 48 12 02 12 10 12 10 12 10 12 12 12 24 12 22 12 32 12 32 12 33 12 42 12 53 1 10 A, LC	1 45 1 50 2 00 2 05 2 17 2 21 2 29 2 233 2 36 2 43 2 43 2 47 2 25 2 52 2 55 3 01 3 20 S G/ 4 5 5 6 2 6 2 6 2 6 2 5 6 2 6 2 6 2 6 2 6 2 6 2 6 2 6 2	2 35 2 41 2 54 3 03 3 13 3 26 4 00 ATOS 0 7 8 0 7	4 05 4 10 4 10 4 20 4 25 4 37 4 425 4 37 f 4 455 f 5 510 f 5 12 f 5 512 f 5 520 5 20 5 20 5 40 4 3 5 10 f 12 f 5 512 f 7 512 f 5 512 f 7 512 f	55555555555555555555556666666666666666	25 32 339 43 551 551 558 03 08 12 f 18 25 30 30 30 30 30 30 30 30 30 30 30 30 30	6 00 6 05 6 15 6 20 6 27 6 31 6 34 6 37 6 34 6 42 6 42 6 42 6 42 6 42 6 42 7 00 7 09 7 13 7 30 49 53 5 1 1 9 56 5 1 9 56 7 1 9 7 13 7 7 13	7 30 7 54 8 04 8 17 8 50 57-51 1 30 1 40 1 42	10 30 HE COVATER 11 42 2230-231 2330-2310 2330-2310 2330-2310 2330-2310 2330-2310 2330-2310 2330-2310 2330-2310-2310 2330-2310 2330-2310 2330-2310-2310 2330-2310 2330-2310 2330-2310 2330-2310-2310 2330-2310 2330-2310 2330-2310 2330-2310-2310 2330-2310 2330-2310-2310 2330-2310 2330-2310 2330-2310 2330-2310-2310 2330-2310 2330-2310 2330-23100-2310 2330-2310 2330-23100-2310 2330-2310 2330-2310 2330-2310 2330-23100-2310 2330-2310 2330-23100-2310 2330-23100-23100-2300-2300-2300-2300-230	541 551 551 551 555
.6.7.9.5	Ly.Los Altos Ly.Monte Vista Ly.Congress June Ly.Quito Ar.Los Gatos	9 46 9 58 f10 09 f10 11	12 01 12 13 12 24 12 26	3 31 3 43 1 3 54 1 3 56 4 10	6 17 6 28 f 6 35 6 50	7 01 7 13 1 7 24 1 7 26 7 40	7 14 7 24 1 7 31 1 7 33 7 45		9.6 14.7 18.9 18.9	Lv.Mont Lv.Los A Ar.Mayf Lv.Mayf	a Vista Itos ield irancisc	o (Third	1 St.)	63 64 65 80	7 7 7 7 7 8 9 9 9 9 9 9 9 9 9 9 9 9 9 9	35 44 45 40	8 10 8 20 8 30 8 32 9 40	10 11 11 11 11	06 15 58 10	1 50 2 01 2 10 2 13 3 20	4 10 4 21 4 30 4 33 5 40	55557
1	SHUTTLE SER	VICE v	ia VA 76		A STR 80-71	EET				<u></u>		HUT	TLES	64-7	3 35	75	170	-77 [_ 54		T	T
les 0 3 6 7 8 9 9 9 9 9 9 9 9 9 9 9 9 9	STATIONS I.v. San Francisco (Third St.). Lv. Volencin St., Lv. Ocean View, Lv. Spring Valley, Lv. Colma, Lv. Green Lawn, Lv. Green Lawn, Lv. Brana Home, Lv. Mt, Olivet, Lv. Sholim, Lv. Emanuel, Lv. Copress Lawn, Lv. Baien, Ar. San Bruno, Lv. Baien, Ar. San Bruno, Lv. South San Francisco, Lv. Bay Shore, Lv. Jath Shore, Lv. Jay Shore, Lv. Jath ave. South, Lv. Twenty-third Street Ar. San Francisco, Cluird St.).	Ex Sun 5 500 6 002 6 00 6 00	Daily 11 30 11 40 11 50 f 11 52 11 56 f f f f 12 01 f 12 03 12 06	Daily 5 30 5 50 5 55 5 55 5 55 5 55 6 10 6 10 6 10 6 20 6 20 6 22 6 33	Ex Sun 6 25 6 35 6 47 6 50 1 1 6 50 1 1 6 53 1 6 53 1 6 53 1 6 53 1 6 53 1 7 00 7 05 7 15				579111 13555566667922	Lv. Twe Lv. Arm Lv. Arm Lv. Bay Lv. Sou Ar, San Lv. Bad Lv. Hol; Lv. Cyp Lv. Ema Lv. Shol Lv. Hol; Lv. Cyp Lv. Eten Lv. Gree Lv. Gree Lv. Gore Lv. Spri Lv. Spri Lv. Ocea Ar, San	Francis atty-thin y Street Ave, S Shore tacion th San I Bruno. Bruno. Bruno. Bruno. v Cross. ress Law. v Cross. ress Law. nuel nuel nal Hor n. Lawn. odlawn. ma. Yalk in Yiew. meia St.	rions co (Thir d St. t outh Francisc vn me co (Thir	0	Ex St 55 55 55 55 55 55 55 55 55 55 55 55 55	In Dail 301	y Dai 50 12 57 f 12 01 f 1 1 05 f 1 f f f f f f f f f f f f f f f f f f	1y ES 50 50 ff 00 f 10 14 f 16 25	5 05 11 5 5 5 11 5 5 5 5 5 5 5 5 5 5 5 5 5	Ex.Su 6 00 6 10 6 12			

a second and share a second

and the second

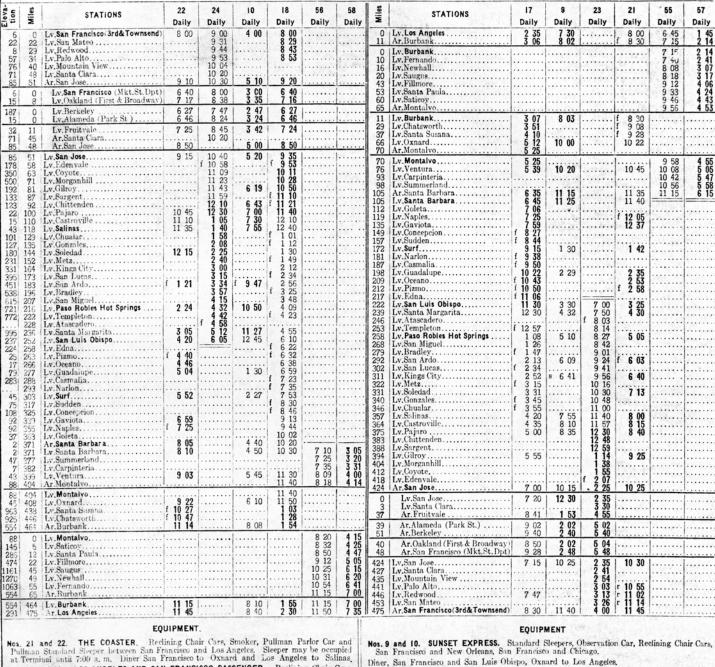
z

SUNSET Z	AN	TA CRUZ, BOULDER CREEK, GLENWOOD,
18 10 Daily Daily 8 00 4 8 29 - 8 43 - 8 53 -	3 20 3 00 9 00 8 00 6 40 0 Lv.San Fri 3 49	ATIONS 17 29 9 27 23 31 21 ancisco 3rd & T 8 30 10 25 11 40 12 30 4 00 8 50 11 45 Ingame, Lv. 9 57 15 7 3 26 8 17 11 14 adveo, Lv. 9 53 .11 57 3 26 8 17 11 14 advood, Lv. 9 31 11 38 804 11 02 ab Alto, Lv. 9 31 12 804 10 55 atam View Lv. 2 54 2 54
9 35 5 20	10 10 33 14 47 50 120 5 19 10 58 1 873 59 120 14 5 29 11 09 9 03 63 120 16 15 34 11 14 19 08 66 120 16 15 39 101 19 19 13 69 Lv. M 5 43 11 23 9 16 71 Lv. M 5 43 11 23 9 16 71 Lv. M	An Jose A.A. 7 00 9 00 10 15 11 05 2 25 7 20 10 25 Billsdale J.v. 8 55 (2 12 10 25 10 15 10 15 Billsdale J.v. 8 42 (2 12 10 15 10 15 10 15 Oyotes J.v. 8 42 (2 07 10 15 10 15 10 15 10 15 Perry J.v. 8 29 1 55 155 10 15 11 15 10 15<
No.106 10 50 6 19 112 01 12 42 1 05	$ \begin{array}{cccccccccccccccccccccccccccccccccccc$	Lucker I.v. $\begin{bmatrix} 1 & 20 \\ 55 \end{bmatrix}$ 7 501 10 10 1 14 6 19 9 25 No. 107 10 10 11 40 5 45 10 10 10 10 14 6 14 5 10
11 21 6 43 11 28 11 40 7 00 11 40 7 00 8 45 8 55 9 23	$\begin{array}{c ccccccccccccccccccccccccccccccccccc$	$\begin{array}{c ccccccccccccccccccccccccccccccccccc$
9 50 1 40 7 00 1 2 10 7 30 1 9 00 1 9 00 9 50 8 53 9 55 8 58 No.114 Noi18 10 05 9 10 1 2 10 7 30 9 55 8 58 No.114 Noi18 10 05 9 10 1 2 10 7 30	10 40 6 55 1 45 11 59 11 59121 Ar. Sat 5 40 12 30 10 45 10 35 100 Lv A 6 10 1 05 11 10 11 00 110 Ar. Ca 6 10 1 10 11 10 11 00 110 Kv. Ca 6 43 1 47 11 47 11 47 125 Ar M 6 48 1 59 11 50 11 50 126 Ar M 2 00 11 59 11 59128 Ar. Pad	uta Cruz I.v. *9 15 8 05 11 05 4 30 5 35 Pajaro . Ar. 5 00 . 8 35 9 25 12 30 5 30 8 40 No.371 strowille No.371 No.371 No.371 No.371 No.371 No.371 No.371 No.371 No.371
3 20 9 20 12 35 7 50 SAN FRANCISCO, OAKLAND, LC ters 506 52 58 502 24 San Francisco, OAKLAND, LC 00 * 5 00 * 1 40 * 8 60 Lv Market S 25 52 2 10 8 28 Lv Oakland 34 5 38 2 0 8 38 Lv Oakland (1st d)	6 30 1 20 11 30 118 Ar. S OS GATOS, WRIGHT, LAUREL 100 118 Ar. S Leiseo 137 505 501 Hunters 57 L Depot Ar. 8 48 5 48 8 28 9 58 Pier Ar. 8 08 5 04 7 56 9 14	Sainas Lv. 4 201 7 55 8 40 11 40 8 001 SAN FRANCISCO, OAKLAND AND MONTEREY BAY POINTS 98-18 94-10 58 28 502 24 90-22 STATIONS 27-95 23-501 31-57 *6 40 *3 00 *1 40 * 8 9 58
56 4 47 1 27 7 47 Lv Berkele 12 5 24 1 46 8 24 Lv Alameda (P 42 5 64 2 27 8 45 Lv Alameda (P 50 5 56 1 2 35 8 53 Lv Ellmbu 54 1 56 6 2 39 48 59 Lv Multor 54 1 56 1 2 34 19 04 Lv Multor 54 1 6 07 2 44 19 04 Lv Rober 03 5 6 07 2 49 19 09 Lv Multor 68 6 10 2 2 19 02 Lv Mutor	$\begin{array}{c ccccccccccccccccccccccccccccccccccc$	$ \begin{array}{cccccccccccccccccccccccccccccccccccc$
18 6 18 3 00 9 22 fv Alvarace 20 f 6 20 f9 23 Lv Hall 26 6 20 3 09 9 26 Lv Hall 1 7 00 10 95 Ar Newari 34 f 6 37 f 3 19 9 53 Lv Mowr 40 f 6 7 f 3 22 19 53 Lv Drawbra 45 6 54 f 3 29 10 01 Lv Alviso	$ \begin{array}{cccccccccccccccccccccccccccccccccccc$	$\begin{array}{c c c c c c c c c c c c c c c c c c c $
57 7 10 5 45 10 20 Ar Santa C 7 25 10 30 Ar San Jose (Al 7 45 10 50 Ar Cambo 8 05 11 10 Ar Los Ga 8 15 11 20 Ar Ama 8 35 11 40 Ar Wrigh 11 55 Ar Laure	$ \begin{array}{cccccccccccccccccccccccccccccccccccc$	$ \begin{array}{c c c c c c c c c c c c c c c c c c c $
00 7 12 3 50 10 20 Lv Santa C 05 7 20 3 55 10 30 Ar San Jose (Ma SANTA CRUZ, BROOKDAL	rket St.) 1.v	SANTA CRUZ: FELTON, GLENWOOD 145 145 121 Ar. Santa Cruz Ar. 12 30 12 30
\$3 00 *6 40 01Lv San Frank 6 55 11 57 121 Ar Senta C 70 700 12 05 *8 30 0 Lv Santa C 6 55 11 37 63 0 Lv Santa C 700 726 12 31 8 6 Lv Santa C 6 7 26 12 31 8 6 Lv Santa C 6 7 26 12 35 9 00 Lv Santa C 6 7 30 12 35 9 00 PLv Felton 7 753 12 58 9 24 13 Ar Brookd. 0 8 00 105 9 30 15 Ar Boulder Cr	$\begin{array}{c ccccccccccccccccccccccccccccccccccc$	1 45 1 21 Ar Santa Cruz Lv. 8 05 8 05 2 00 †12 05 0 Lv. Santa Cruz Ar. 7 45 8 60 1 12 16 12 16 4 Nr. Rincon Lv. f. 7 19 7 34 2 26 12 31 6 Lv. Big Trees Lv. 7 19 7 34 2 20 2 30 7 Lv. Big Trees Lv. 7 19 7 34 2 30 2 30 7 Lv. Felton Lv. 7 15 7 30 f 1 Lv. Methan Lv. f 5 7 17 07 f 2 3 05 3 05 14 Ar. Glenwood Lv. L
Light face figures A. M. Dark face figu		nday. 1 Sunday only. § Saturdays only. I Flag stop to receive or discharge



COAST LINE-ROAD OF A THOUSAND WONDERS

SAN FRANCISCO-PASO ROBLES HOT SPRINGS-LOS ANGELES



+ Daily except Sunday.

Pullman Standard Sleeper between San Francisco and Los Angeles. Sleeper may be occupied at Terminai until 7:00 a, m. Diner San Francisco to Oxnard and Los Angeles to Salinas. Nos. 17 and 18. LOS ANGELES AND SAN FRANCISCO PASSENGER. Reclining Chair Cars. Standard and Tourist Sleepers, San Francisco and Los Angeles. Diner San Luis Obispo and Los Angeles, Salinas to San Francisco.

5

Tourist Sleepers, San Francisco and New Orleans, St. Louis, Chicago, Cincinnati and Washington.

Light face figures A. M. Dark face figures P. M. * Daily, r Stops to let off passengers from points south of San Jose. f Flag stop to receive or discharge passengers, s Stops to discharge passengers only.

6

SHO

PACIFIC GROVE AND SANTA	RU						SUNSET SUNSET OF CONTRACTOR	2)
SACRAMENTO, FAIR OAKS, PLACE	RVIL	LE-RED BLUF					POLIFY	/
LOS ANGELES, PACIFIC GROVE, SANTA CRUZ		SAN FRANCISCO,S		STATIONS				Mate
* 5 35 * 9 15 Lv. Santa Cruz Ar. 10 40 10 40 9 5 6 35 10 10 Lv. Watsonville Ar. 9 40 9 40 8 5 6 45 10 20 Ar. Pajaro Lv. 9 30 9 30 8	00,00	* 8 20 * 2 20 *10 40 * 7 5 35 1 45 10 11 55 2 10	00 * 7 00 Lv. 25 10 25 Ar. 11 00 Ar.	San Francisco DavisI SacramentoI	Ar. 9 48 12 v. s 6 10 9 v. 5 45	28 1 08 23 9 55 .	11-19 35-19 N 7 28 7 28 3 58 3 58 3 30 3 30	Moto
6 30 10 10 Lv Pacific Grove Ar. 10 05 10 05 9 6 33 10 20 Lv Monterey Ar. 9 55 9 55 8 5 6 43 10 28 Lv Del Monte Ar. 9 50 9 50 8 7 20 11 00 Ar Cristroville Lv 9 00 8 2	*10.45	6 18 11	35 Lv. 55 Lv. 06 Lv.	. Sacramento Davis WoodlandI	Ar 9 .v 8 .v 8	00 15 49 35	4 45 905 4 45 905 4 45 911	*6.30,
7 30 11 10 Lv Castroville Ar. 4 35 8 10 8 1 10 50 2 24 Ar. Paso Robles Hot Springs Lv. 12 03 5 10 5 0 2 35 4 15 Ar. San Luis Obispo Lv. 11 30 3 0 3 2 4 40 8 45 Ar Santa Barbara Lv. 6 45 11 25 11 8 40 11 45 Ar Los Argeles Lv. * 2 35 * 7 30 * 8 0	res Sacrar larysville	6 49 11 7 13 12 7 37 12	35 Lv. 21 Lv. 45 Lv.	Zamora 1 Dunnigan 1 Arbuckle 1 Williams 1 Colusa Jct 1	N 8 N 7 N	25 07 44 16 	2 5/ olo sola	larysville
		7 57 1	05 Lv.	Maxwell I	v 6	56	1 32	N. N
SANTA CRUZ AND PACIFIC GROVE Santa Cruz	lotor	8 52 2	00 Lv.	Willows I Germantown I	v 5	14	12 15	N.
Watsonville 10 10 12 05 5 20 6 35 Del Monte 11 47 1 47 6 43 8 53 Monterey 11 50 1 50 6 48 8 58 Pacific Grove 11 59 2 00 7 00 9 10	* 8 00	12 15 3 30	50 Lv. 15 Ar.	OrlandI CorningI TehamaI Sacramento RosevilleI	v 5 v 4 v 4	03 45 9 40 .	11 53 11 23 11 05 3 15	7
Pacific Grove. * 8 10 *10 10 * 4 10 * 6 30	9 03	3 1 20 · · · · · · 4 35 · · · ·	12 41 Lv.	Lincoln I Sheridan I	v. 4 20	8 45 .	2 15	060
Pacific Grove * 8 10 *10 10 * 4 10 * 6 30 Monterey 8 18 10 20 4 20 6 38 Del Monte 8 30 10 28 4 25 6 43 Watsor ville 9 40 12 50 6 00 8 55 Santa Cruz 10 40 1 45 6 55 9 50	9 25 9 52 f	$\begin{array}{cccccccccccccccccccccccccccccccccccc$	1 00 Lv. 1 25 Lv.	. WheatlandI . MarysvilleI SunsetI	v. 3 55 v. 3 20	8 25 .	2 00 1 52 1 25	6666655 f
SANTA CRUZ OR PACIFIC GROVE AND SALINAS	10 13	3 02 6 02	2 07 Lv.	Live OakI	v. 2 35	7 18	12 49	4
$\begin{array}{cccccccccccccccccccccccccccccccccccc$	11 20	6 30 6 43 4 00 6 55 7 10	2 36 Lv. 2 50 Lv. 3 04 Lv. 3 19 Lv.	BiggsI NelsonI DurhamI ChicoI NordI	w. w. w. 1 40	7 10 6 53 6 40 6 25 6 11	12 42 12 20 12 08 11 55 *	9444
30 * 4 10 * 10 1. . Pacific Grove Ar. 2 00 7 00 9 10 .	· · · · · · · ·	4 42 7 31 5 05 7 44 7 50 7 50 5 05 7 50 5 30 10 20 8 15	f 3 58 Lv. 4 05 Ar.	Vina I . Los Molinos L Tchama I Tchama A	v. 12 40	f 5 40 . 5 33 45 5 33	11 15 f11 01 10 55 11 05 10 55	
50 6 30 11 30 9 20 Ar Salinas Lv. *11 40 * 4 40 * 8 00	-	6 15 11 22	- 5 15 Lv	. Red Bluff I Cottonwood L	v 11 22 3	20 * 5 10 *	10 40 10 30	
SAN FRANCISCO, SURF, LOMPOC * 8 00 * 9 00 0 Lv		6 28 11 35 6 55 12 01	6 00 Lv.	. Anderson I . Redding I . Keswick I	v. 10 45 2 v. 10 29 2	25	9 25	***
* 8 001 8 001 0 Lv San Francisco Ar. 8 30 11 45 9 35 9 35 9 15 48 Lv San Jose Ar. 7 00 10 25 50 8 05 6 00 303 Lv Surf Ar. 5 45 1 35 7 4 50 9 15 6 05 304 Lv Baroda Lv 5 35 1 30 7 3 50 8 05 6 05 304 Lv Baroda Lv 5 35 1 30 7 3 50 8 50 6 25 312 Ar Lompoe Lv, * 5 00 10 7 0 7	5	7 12 12 15 7 52 12 45 8 45 1 45 f 9 52 f 2 37 f 10 05	7 50 Lv. 8 52 Lv.	. Keswick I Kennet I Delta I Castelia I Castle Crag. I	v. 9 55 1 v. 8 43 12	07 32 35 44 36 25	8 40 7 52 6 45 5 52 f 5 42	• • • •
SAN JUAN PACIFIC RY.		10 20 2 55		. Dunsmuir L	v. * 7 05 *11	25	* 5 30	
55 *12 48 *10 15 0 Lv Canfield Lv 9 11 11 55 4 5 4 5 4 5 4 5 4 5 4 5 4 5 4 5 4 5 4 5 4 5 4 5 4 5 4 5 4 5 4 5 4 5 4 5 4 5 1 1 55 4 5 1 5 4 5 4 5 1 1 55 4 5 1 1 55 4 5 1 5 4 5 1 5 4 5 1 1 5 4 5 1 5 4 5 1 5 4 5 1 <td>6 SA</td> <td>N FRANCISCO, SA 1 10 6 24-34 4 * 9 00 * 6 201*10 401* 9 12 30 10 00 2 10 12</td> <td> 24 00 *10 40 Lv.</td> <td>STATIONS San Francisco .A SacramentoL</td> <td>23 9 1. 7 48 1</td> <td>3 08 4 48</td> <td>KEE, RENO</td> <td>0</td>	6 SA	N FRANCISCO, SA 1 10 6 24-34 4 * 9 00 * 6 201*10 401* 9 12 30 10 00 2 10 12	24 00 *10 40 Lv.	STATIONS San Francisco .A SacramentoL	23 9 1. 7 48 1	3 08 4 48	KEE, RENO	0
SAN JOSE AND NEW ALMADEN		*12 45 *10 30 * 5 00 *12	50 * 2 30 Lv.	Sacramento	r. 4 05 9	55 11 30 50 11 20 15 10 40	9 30 3 50	
00 Lv San Jose Ar. 12 40 8 9 44 Lv San Jose (4th St.).Ar. 12 40 50 Lv CampbeliLv. 12 25 10 15 Lv AlamitosLv. f 12 01 30 Ar. New Almaden Lv. 311 40 10 50 Ar. New Almaden .Lv. e11 15	-	1 18 11 05 5 42 1 11 20 5 54 1 f 11 32 6 02 f 1 f 11 41 6 12 f 1 f 11 55 6 22 2	40 3 30 Lv. 48 3 50 Lv. 57 4 00 Lv.	. Rocklin L . Loomis L Penryn L Newcastle L	v. f 3 10 v. f 3 00 v. f 2 50	f 10 30	8 47 2 58 8 40 f 2 50 8 31 f 2 40 8 22 9 27	
AN FRANCISCO, WYO, HAMILTON SAN FRANCISCO, SACRA- MENTO, FRUTO		2 20 12 20 6 40 2	30 4 32 Lv.		v. 2 20	9 50	8 08 2 07	
00 01Lv San Francisco Ar. 1728 00 01Lv. Willows Ar. 1215 10 55 90 Lv. Sacramento Ar. 10 55 17 6 Germantowa 11 58 2 00 149 Willows 4 40 5 2 00 151 10 55 90 Lv. Sacramento Ar. 10 55 2 00 149 Willows 4 40 5 2 00 151 5 10 55 10 55 90 Lv. Sacramento Ar. 10 55 10 55 90 Lv. 10 55 10 55 90		7 00	. f 4 55 Lv. f 5 05 Lv. f 5 15 Lv.	Clipper Gap L Applegate L New Eng Mills . L Colfax L Dutch Flat L	v. f 1 57 v. f 1 48 v. f 1 38	45 8 55 *	7 52 f 1 49 7 45 f 1 42 7 38 f 1 34 7 25 1 20	
4017	-	f 2 39 5 25 3 28 5 f 3 53 7 07 5 32 7 0	40 7 15 Ar. 7 38 Ar.	Blue Canyon L Emigrant Gap . L Summit L	w. 12 15 6 w. 11 59	32 7 40 7 20 10 6 15	f 11 52 f 11 52 10 50	
ACRAMENTO, FAIR OAKS, FOLSOM, PLACERVILLE		7 55 6 25 8 8 17 6 57 8	30 9 55 Ar 54 10 25 Ar	TruckeeL BocaL	v. 9 55 4 v. 9 15	25 5 10 .	9 27	
* 3 25 + 7 00 Lv Sacramento Ar. 9 55 + 5 00 3 48 7 25 Lv Brighton Lv. 9 39 + 4 35 4 15 7 55 Ar. Fair Oaks June Lv. 9 08 - 352 4 20 8 08 Ar. Fair Oaks Lv. 8 58 - 343			10 45 Ar 11 23 Ar 25 12 15 Ar	. FloristonL VerdiL RenoL	v. 8 55 v. 8 18 v. * 7 40 * 3	f 3 56 10 * 3 25	9 12 8 50 * 8 20	
4 22 8 15 Lv Fair Oaks Ar. 8 53 3 35 4 30 8 23 Lv Fair Oaks Junction Lv 8 43 3 26	-	MOTOR SERV					OM	
4 43 8 50 Ar Folsom J.v. 8 25 3 00 5 5 24 9 53 Ar Jatrobe L.v. 7 49 2 00 5 56 10 40 Ar Shingle Springs L.v. 7 21 1 25 6 12 11 10 Ar El Dorado L.v. 7 07 105	Ar. Fa Ar. Fo	cramento ir Oaks Isom	* 8 9 9	30 † 9 30 ‡ 1 3 10 10 15 21 35 10 45 23	$\begin{array}{c} 0 & \ddagger 5 & 15 \\ 0 & 5 & 55 \\ 5 & 6 & 20 \\ 5 & 1 & 30 \\ 1 & 4 \\ \end{array}$	00		
6 20 11 25 Ar Daimond Springs	Lv. Fa	l som. eramento		25 7 30 11 1	5 † 1 30 ‡ 4 0 2 00 4 2 0 2 45 5	25		
6 30 11 40 Ar Placerville Lv. * 6 50 +12 40								

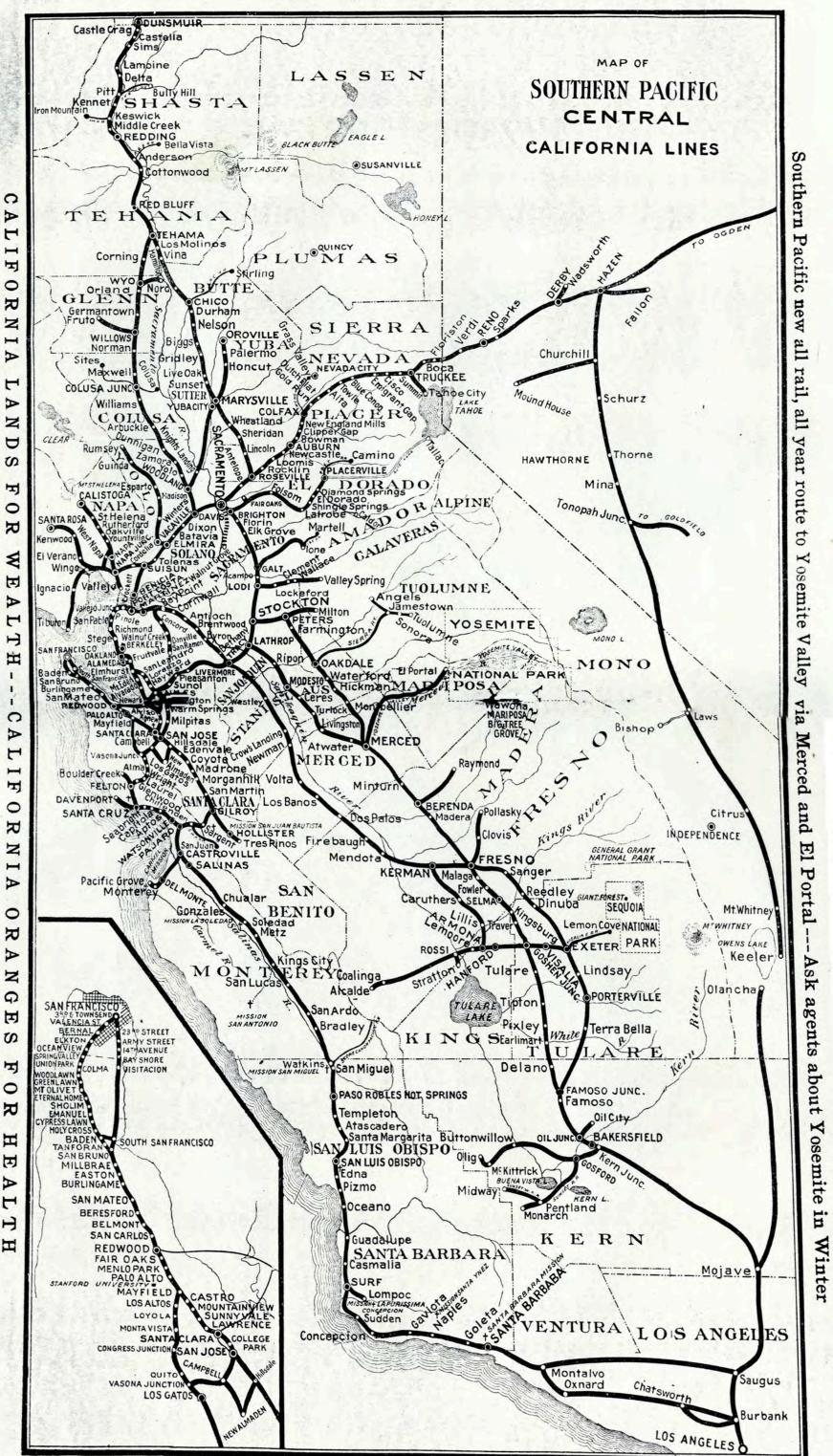
しいない 明い

19 SO,	SUNSET			N, LIN	VIA	NI	LES	OR	NE	NAR	к					DSE		H HEATE	くろうろう
les	STATIONS	90 Daily	82 Daily	502 Daily	32 Daily	92 Daily	58 Daily	Sat. only	94 Daily	38 Daily	88 Daily	506 Daily	96 Daily	98 Daily	512 Sat.only	122 Daily	124 Daily		
0	Lv. San Francisco (Market St.). Lv. Oakland Pier. Lv. Oakland (First and B'dwav) Lv. Alameda (Park Street).	6.40 7 07 7 17 6 46	7 40 8 07 8 16	8 00 8 28 8 38 8 38	9 00 9 29 9 39 9 39	1 20 1 48 1 57	1 40 2 10 2 20	2 00 2 25 2 34 2 24	3 00 3 25 3 35 3 24	4 00 4 27 4 36	4 40 5 07 5 16 4 46	5 00 5 28 5 38	5 20 5 49 5 58	6 40 7 07 7 16 6 46	9 00 9 25 9 34 9 12				
1 691 804 8	Lv. Fruitvale Lv. San Leandro. Lv. Lorenzo. Lv. Hayward. Lv. Decoto. Ar. Niles. Ar. Tryington Ar, San Jose (Market Street).	7 25 7 35 7 41 7 47 8 06 8 12 8 21 8 50	8 23 8 55		9 47 9 56 10 02 10 08 10 19 10 28	2 05 2 25 2 20 2 26 2 26 2 20 2 26 2 20 2 20 2 20		2 42 2 50 2 55 3 00 3 14 3 19	3 42 3 55 4 01 4 11 4 18 4 26 5 00	4 43 5 15	5 23 5 35 5 45 5 50 6 02 6 14		6 06 6 19 6 34 6 38 6 48 6 55 7 01 7 30	7 24 7 34 7 40 7 46 8 00 8 07 8 17 8 50		•••••			1 1 1 1 1 1 1 1
147911362	I.v. Fruitvale. I.v. Elmhurst I.v. Mulford. I.v. Robert. I.v. Russell. I.v. Mount Eden. I.v. Alvarado. Ar, Newark.	Daily Ex. Sun.		8 45 8 53 f 8 58 f 9 04 f 9 09 9 12 9 22 9 36			2 27 35 1 2 2 39 1 2 2 35 1 3 35 1 2 35 1 3 3 1 3					5 44 5 50 f 5 56 f 6 02 f 6 07 6 10 6 18 6 32			9 42 9 50 9 54 9 58 10 03 10 08 10 18 10 29	• • • • • • •		· · · · · · · · · · · · · · · · · · ·	
5	Ar. Centerville Lv. Alviso. Lv. Agnew Ar. Santa Clart. Ar. San Jose (Alameda). Ar. San Jose (Market Street)	7 30 7 38 7 45		10 01 10 08 10 20 10 30	10.00		f 3 29 3 38 3 45 3 55	7 10	5 30	E 1E		7 00 6 54 7 02 7 10 7 20			10 45 10 50 10 57 11 05				
	Lv. Niles. Lv. sunol. Lv. Pleasanton. Lv. Traev. Lv. Traev. Lv. Traev. Lv. Traev. Lv. Stockton. Lv. Stockton. Ar. Gait. Ar. Sacramento		8 59 9 20 9 29 10 20 10 36 10 55		10 28 10 47 11 01 11 14 12 30 12 56 1 19 1 48 2 07 3 10	Motor Daily 11 55 12 25	Motor Daily 2 20 2 50	3 31 3 41 3 50 4 35	Motor Daily 5 00 5 30	5 15 5 35 5 50 6 35 6 52 7 11 7 11 7 35	6 14 6 29 6 40 6 55		· · · · · · · · · · · · · · · · · · ·			7 55 8 30 8 50 8 50 9 20 9 38 10 40	3 20 3 58 4 20 4 20 4 44 5 02 6 00		
es	STATIONS	89 Daily	91 Daily	87 Ex.Sun	505 Daily	Motor Daily	85 Sun.on'.	Motor [Daily	31 Daily	Motor Daily	Motor Daily	37 Daily	511 Sun.	57 Daily	Sun. only	Motor Daily	121 Daily		
	Lv. Sacramento Lv. Golt			6 25 6 35 6 46 6 59		8 00 8 30 Daily Ex Sun.	9 10 9 28 9 40 10 05	10 30 11 00	10 10 11 10 11 28 11 55 12 04 12 24 1 17 2 13 2 25 2 37 2 56	1 25 2 00 501 Daily	3 10 3 40 Daily Ex Sun.	4 00 4 17 4 43 5 34 5 48 5 59			7 45 8 34 8 45 8 56 9 12	5 40 6 10	5 15 6 08 6 23 6 47 6 47 7 10 7 30		
	Lv, San Jose (Market Street) Lv, San Jose (Alameda). Lv, Santa Clara Lv, Agnew Lv, Afviso. Ar, Newark Lv, Centerville				6 30 6 35 6 43 6 48 7 09 6 40	7 10 7 13 7 25		•••••		3 20 3 30 3 38 3 43 4 04	4 50 4 53 5 05		6 30 6 35 6 41 6 54 7 09	7 35 7 40 7 48 1 7 53 8 13		•••••			
	Lv, Alvarado, Lv, Mount Eden, Lv, Russell, Lv, Robert, Lv, Mulford, Lv, Flmhurst, Ar, Fraitvale				7 23 7 32 f 7 34 f 7.39 f 7 44 7 51 8 00	93 Daily		95 Daily		4 15 4 25 f 4 28 f 4 34 f 4 39 4 45 4 55	97 Daily		7 18 7 24 7 27 7 31 7 35 7 40 7 48	8 27 8 34 8 37 f 8 42 f 8 42 f 8 47 8 55 9 05	••••••••••••••••••••••••••••••••••••••			· · · · · · · · · · · · · · · · · · ·	
	Lv. San Jose (Market Street). Lv. Irvington. Lv. Niles. Lv. Dieceto. Lv. Baevard. Lv. Lorenzo. Lv. San Leandro. Ar. Fruitvale.	5 05 5 30 5 38 5 43 5 57 6 02 6 08 6 20	$\begin{array}{c} 5 & 35 \\ 6 & 00 \\ 6 & 10 \\ 6 & 15 \\ 6 & 28 \\ 6 & 34 \\ 6 & 40 \\ 6 & 53 \end{array}$	6 59 7 06 7 18 7 23 7 28 7 28 7 40		7 20 7 46 8 00 8 06 8 17 8 22 8 27 8 27 8 41	10 05 10 19 10 32 10 37 10 42 10 55	$\begin{array}{c} 12 & 30 \\ 12 & 57 \\ 1 & 07 \\ 1 & 127 \\ 1 & 32 \\ 1 & 39 \\ 1 & 53 \end{array}$	3 00 3 06 3 19 3 25 3 31 3 43	E 00		6 14 8 6 19 8 6 30 8 6 39 6 47 7 92	9.07		9 12 9 17 9 30 9 36 9 41 9 52				
1	Ar. Alameda (Park Street) Ar. Oakland (First and B'dway) Ar. Oakland Pier. Ar. San Francisco (Market St.)	6 42 6 30 6 40 7 08	7 01 7 03 7 15 7 48	8 02 7 50 8 02 8 28	8 21 8 08 8 20 8 48	9 02 8 50 9 02 9 28	11 02 11 03 11 12 11 48	2 02 2 02 2 12 2 48	4 02 3 52 4 03 4 28	5 02 5 04 5 15 5 48	6 22 6 09 6 20 6 48	7 02 6 54 7 03 7 28	8 23 7 56 8 05 8 28	9 47 9 14 9 25 9 58	10 27 10 00 10 10 10 38	••••••	 	······	1

9

ł.

10 state to a second se



and El Portal Ask agents ø bou

ly	16 Daily	6 Daily	48 Daily	44 Daily	18 Daily	14-114 Daily	3.000	8 Daily	4 Daily	42 Daily	20-22 Daily	Miles		STATIONS		23 Daily	15 Daily	41 Daily	17 Daily	47 Daily	13 Daily	9 Daily	3 Daily	43 Daily	5 Daily	21-19 Daily
00	8 20 8 50	6 20 6 48	5 40 6 08	4 00 4 28	3 00 3 25	2 20 2 47	10 40 11 10	10 50		7 40 8 07 7 24	72	8 4	Lv	San Francisco Market St. Depo Oakland Pier Alameda (Park St	Ar.		9 48 9 12	9 28 9 01 9 41	10 48 10 15 10 42	11 28 11 00 11 42		1 08 12 35	3 28 2 55 3 42	6 08 5 44	7 28 6 55 7 20	7 28 7 03 7 42
37	8 37	<u>6 27</u> 6 55	5 47 6 14	4 07 4 34	3 07	2 27	10 46 10 27 11 17	10 27	9 07	7 47 8 13	7 0	7 0 4 6 3 10	Lv.	Berkeley . Oakland (16th S . West Berkeley	t). Ar.	7 40	9 20 9 05	9 20 8 54	10 40	11 20	11 20	1 00	<u>3 40</u> 2 47	6 00 5 39	7 20 6 48	7 20 6 56 \$6 47
				4 49	3 46 3 49 3 53	3 10	11 34	11 12			7575	0 14 4 16 8 13	Lv Lv Lv	Stege Richmond San Pablo	Ar. Ar. Ar.	f 6 57 f 6 54	····· ·····	8 34 8 30 8 27	f 9 52 9 48 f 9 46		s11 36	·····	s 2 29			\$6 41 6 38 6 35
			6 43 6 52	5.09	3 58 4 07 4 12 4 18			11 35	 	8 48	8 0 8 1 8 1 8 2	2 24 8 26	Lv.	Giant Pinole Rodeo Vallejo Junction	Ar.			f 8 20 8 11 8 05 7 59	f 9 33 f 9 28	10 16	s11 11	·····	s 2 01	5 02	s 6 06	6 22 6 12
• • •			6 52 7 20	5 15 5 48	4 101			11 36 12 01		8 56 9 30		29	Lv Ar.	Vallejo Junction North Vallejo What	. Ar.			7 55 7 20		10 12 9 45				4 50 4 10		\$ 11 5 48
	•••••			5 15				11 36 11 53 12 05 12 25		9 23 9 35		32	Lv.	Vallejo Junction. North Vallejo Napa Junction Napa	Ar.			7 26		9 50 9 35				4 19 4 07 3 47		
				6 34 6 42 6 47						10 17 10 25		- 55 - 58 - 60	Lv Lv Lv	Yountville Oakville Rutherford	Ar. Ar. Ar.			6 34 6 25 6 21						3 26 3 18 3 13		
			6 52	6 58 7 18 5 15						11 00 8 56		. 73	Ar	St. Helena Calistoga Vallejo Junction	Lv.			6 12 5 50 7 55	<u></u>				•••••	3 04 2 43 4 50		
			a 7 05	5 28 5 47 6 23						9 27 10 05		. 31 . 38 . 55	Lv Lv Lv	. South Vallejo . Napa Junction El Verano Glen Ellen	Ar. Ar. Ar.		· · · · · · · · · · · · · · · · · · ·	7 40 7 23 6 49 6 37				·····		4 34 4 17 3 38		
				6 52 7 15	4 10					10 35 11 00		65	Lv Ar	Kenwood Santa Rosa Vallejo Junction	Ar.		\$8 19	6 26 6 00		10.10			s 2 01	3 10 2 45	0.00	6 19
25	9 40 10 10	7 40	6 52 6 58 7 20	5 15 5 18 5 25	4 20 4 25 4 45	3 40	12 10 12 30	11 35	10 20 10 42	8 55 8 57 9 04	82	6 30 3 32	Lv	Crockett	Ar.	6 25	8 12	7 50 7 45	9 21 9 15 8 55	10 10 10 14 10 10 9 53	s11 11 11 05 10 42	11 35 11 20	1 55 1 27	4 50 4 45	6 00 5 35	6 08 6 00 5 35
	10 43	8 45	7 47		4 48 5 28 5 36		1 03		11 25		f 8 5 9 2 9 3	3 35 5 50 2 53	Lv Lv Lv	Army Point . Suisun Tolenas	Ar. Ar. Ar.	5 28	s7 04	······ ······	1 8 48 8 20 8 13		s10 11		12 49			15 23 4 53 4 46
		9 04			5 59 6 00 6 10	1 5 04			11 43		9 5 9 5 10 0	5 60		Elmira Vacaville	Ar.			•••••		·····	8 9 53		12_26	· · · · · · · · · · ·		4 30 4 20 4 05
	· · · · · · · · · · · · · · · · · · ·			· · · · · · · · · · · · · · · · · · ·	6 35						10 4 11 1 11 1 12 0	0 88 8 91	Lv Lv Lv	Madison Esparto	Ar.		····· ····	····· ·····	7 10				·····	····· ·····		5 05 2 30 2 15 1 18
		9 04			5 59 6 08	f 5 04			11 43		12 2 9 5	5 111 3 60	Ar	Rumsey	Lv.	\$5 10	s6 42		7 58		s 9 53		12 26	·····		1 00 4 30 4 18
30	11 55	9 18 9 32 10 00	8 50		6 15 6 30 7 10	s 5 17 5 35 6 10	1 33 1 45 2 10		12 10 12 35	No. 12	10 0	5 69	Lv.	Dixon Davis	Ar.	s4 45 4 20	\$ 10 5 45		-7 41 7 25 7 00			9 55	11 55 11 30	No.11	4 00	4 13
			9 00 Motor Via		6 10 6 45 7 10	5 05 5 45 6 05				10 05	10 0	0 0	Lv.		Ar.				7 00	Motor	11 00 9 15 8 49			4 45 3 45 3 25		4 35 35 3 15
			Rose- ville		7 30 8 12 8 40						11 4	5 112 5 121	Lv.	Yuba City	Lv				5 49 5 23	Rose- ville						2 52 2 02 1 43 1 35
			10 45 11 15 11 31 11 45		8 50 9 20 9 37 9 50	No. 34 Daily					14	8 137 5 144	Ar Lv Lv	Honcut Palermo	Lv. Lv. Lv.			No. 33 Daily	5 15 4 45 4 28 4 15	6 00 5 44			·····	·····		12 50 12 32 12 15
45		10 30				5 00 f 5 32 5 42	f 3 02 3 15		12 50			: 90	Lv	Sacramento Antelope Roseville	Ar.	4 05		9 30 b 9 02 8 55				9 15	in the second		3 50 3 10	
		11 20 11 32 11 41				5 54 6 02 6 12	3 30 3 50 4 00		1 40 f 1 48 f 1 57			. 112	Lv Lv	Rocklin Loomis Penryn	Lv. Lv. Lv.	3 10 f3 00 f2 50		8 47 8 40 8 31					10 30 f10 22 f10 14		2 58 f 2 50 f 2 40	
20	 	11 55 12 20				6 22 6 40 6 50	i 4 43		2 08 2 30			126	Lv.		Lv.	2 20		8 22 8 08 8 00				107949	10 05 9 50		2 27 2 07 f 1 58	
						7 00 7 08 7 18	1 5 05	j				. 136	Lv.		Lv.	11 48		7 52 f 7 45 7 38 7 25							f 1 42 f 1 34	

in the second second

OS BYCIFL

SAN FRANCISCO, OAKLAND, PORT COSTA, SAN RAMON, BYRON, STOCKTON, SACRAMENTO-Via Martinez

OAKDALE, SONORA-SACRAMENTO RIVER STEAMERS

0	-	Se													3			-	1072				-
14	48	26	44	50-38	8-136 124	46	84-32	42-60	42-142	6	STATIONS	1		25	41	81	49	31-83	143-43	59-43	145-45	7	147
1	00 28	5 00 5 28 5 34	* 4 00 4 28 4 34	* 3 20	*10 20 10 50 10 57	* 9 40 10 07	* 8 20 8 47	\$ 7 40 8 07	† 7 40 8 07		akland Pie	r	Ar.	8 48 8 17	9 28 9 01	10 28 10 02	12 08 11 42	4 48	6 08 5 44	6 08 5 44	6 48 6 15	7 48	10
	35 42	5 34	4 34	5 3 53 b 4 01	10 57	10 13 b10 22	8 53 b 9 00	8 13	8 13	Lv Oakin	and (16th est Berkele		Ar. Lv	8 10	8 54	9 56 s 9 48	11 34 811 24	8 3 55	5 39	5 39	s 5 59	1 01	8 9 9 9 9 9
	49		4 49	4 11	11 12	10 29 10 33	9 09			Lv	Richmond		Lv		8 34 8 30		11 13	3 45			5 51	s 6 49	9
	56			b 4 14		10 37 f10 42				Lv 8	San Pablo		Lv		8 27 f 8 20		f11 05				5 44 f 5 39		9
8	10		5 15	b 4 27 b 4 37	11 35	10 52 11 04		8 55	8 55	Lv Vall	Pinole lejo Juncti	on	Lv		8 11 7 59		10 57 10 46	3 28 3 18	5 02	5 02	5 31 5 19		9
8	23	6 20	5 18	4 40		11 06 11 15	9.37	8 57	8 57 9 12	Lv	Crockett		Lv	7 23	7 50	9 12	10 44 10 40	3 12	4 50	4 50	5 16	6 15	9
8	40		5 37	4 49 4 58 f 5 04	11 45 11 54	11 25	9 37 9 45 b 9 52	9 12 9 20 9 27	9 25	Lv	Martinez .		Lv		7 33	f 9 03	10 28 f10 20	3 12 3 00	4 22	4 30	* 4 58	6 03 s 5 55	18
			5 48					9 27 9 38	9 40	Lv	Avon		Ar		7 25				4 10	4 20			
			6 14					9 52	10 45	Ar W:	alnut Cree	k	Lv.		7 02				2 50	3 56			
			6 35					10 08 10 15	11 06 11 15	Ar Se	an Ramon		Lv.		* 6 40				+ 2 05	1 3 35			
				f 5 10 5 30	b12 07 12 21		f 9 57 10 16				Bay Point Cornwall		Lv			b 8 52 8 40	f10 14 9 57	1 2 48 2 35				1 5 47 5 30	
				5 37 5 50	s12 29 s12 44		10 22 10 38			LvBi	Antioch . rentwood		Lv.			8 33 8 21	9 49 9 35	2 28 2 13				5 03	
				5 59 6 12	12 55		10 49 f11 06		No. 122	Lv Lv	Byron Bethany		Lv			8 13 b 8 01	9 25 9 08	2 02			No.121	f 4 52	
		7 35		6 25	1 25 1 53 2 15 4 44		11 20 12 56		* 7 55 8 30	Ar Lv	Lathrop		Lv. * Lv	6 02		7 52 7 32	8 58 8 17	1 35			7 30 7 10	* 3 58	
174 No.	312			7 11	2 15		1 19		8 50 9 20	Ar	Stockton		Lv. N	0. 173	No. 311	* 6 55	* 8 05	12 04 11 28			6 47 6 23		
30 17	00				·····		1 55			Lv.	. Lodi Iley Sprin		Ar.	4 25	+ 5 15			11 20					
					4 44		1 48	i	9 20	Lv	. Lodi		Ar					11 28			6 23		
		· · · · · ·			5 02		3 50		9 38	Ar	. Ione		Lv					9 30			6 00		
	1				5 21 5 37		2 32		9 59 10 13	Lv E	lk Grove		Lv.					10 44			5 47		
	in .			L	6 00		3 10		10 40		acramento		Lv.					*10 10		l	* 5 15		
SAN		RANC	ISC	O. ST	оскт	ON.	OAKE	DALE.	ANG	ELS.	SAC	RAM	ENT	ro, s	SUISL	IN, I		OSA	NCTI	ON,	CAL	ISTO	GA
	-				UOLU						•	3 30 *	7 00	0				0		11 00	7 10		
1	1.		9 00 1	Lv	San Fra	ncisco	Ar.]	4 28 1	. I		and the	3 58	7 25 7 41	13 21	Lv Lv		Davis		.Lv.	10 35	6 40		
			1 19	Ar Lv	Stock	ton	Lv.	12 04 11 45	PAC			4 18	7 47 7 58	21 25 29 37 40	Lv Lv	1	Imira.			9 53	6 08 5 59		1.1.
	1		2 40 2 45	Ar Lv	Oakd	ale	Lv.	10 35	·			4 46	7 58 8 13 8 20	37	Lv Ar	T	olenas. misun .		Lv.	9 32 9 25	5 36 5 28		
		f.	3 17	Ar	Paula	wille	Lv. f	9 57 9 42	RY.			5 05	8 30	40	Lv		uisun ordelia.		Ar.	8 05	4 50		1
		····· f	3 41	Ar	Coopera	town	Lv.	9 33 9 09	RRA			5 42	9 20	53	Ar	. Napa	Junctio	n	Lv.	7 25	4 20		
	Ser.		4 24	Ar	Chin James	ese	Lv.	8 52 8 35	SIE			6 14	8 46 9 20 9 35 9 53 10 40	45 53 53 61 79 87	Ar	1	Vapa Helena		Lv.	6 54 6 12	3 47		1
. James	. 1.	1	6 35	Ar	Ang		Lv.	6 45 1.				7 18	11 00		Ar	. Ca	listoga		Lv. *	5 50 *	2 43		
	+++	- 1	4 45	Lv Ar	Jamest	own	Ar.	8 25 8 11 .				5 47 6 38	9 27 10 20	53 75	Ar	Gle	Junction n Ellen		Ar. Lv.	7 24 6 37	3 22		
	vil.		5 05 5 45	Ar,		mne		7 35 .	l.	l		6 38 6 52 7 15	9 27 10 20 10 35 11 00	79 90	Ar		nwood ta Rosa		Lv.	6 37 6 26 6 00	3 10 2 45	•••••	1.0
		ST	оск	TON,	OAK	DALE	, ME	RCEL	5						AMET					MER	S		
	10 I T	1 20	1 30			ton		11 45 1	3 45 1	4 00 1		····· i	1 00	Mis.	Lv	Marke	t St. D.		.Ar.	1 30 .			
··· 18 1 8 5		1 48	1 58	Ar	Pete	rs	Lv.	11 15	3 12	3 22			1 00 4 00 6 00 7 30 8 00	30 55 71 77	Lv		Benicia. linsville		Ar.	9 30 .			15
8 5	-	2 20	1 58	Ar	Milte		Ar.	11 15 .	2 40 .	3 22			7 30 8 00	71	Lv	Ri	o Vista. sleton.		.Ar.	6 00 ·			121
9 1	10		2 07	Lv	. Farmin Oakda			11 05 · 10 35 ·		3 22 2 45 1 30			9 00	84 87	Lv Lv		Ryde ut Grov	 e	Ar.	4 00 .			1
11 0	5		3 03 3 07	Ar	Waterf	ord	Lv.	9 38 9 30		2 25			11 00 12 00	91 96	Lv	V	orden		Ar.	2 30 .			1
11 3	30		3 18	Ar	. Montpe	ellier	Lv.	9 15 .	, †l	1 55			1 30 4 00	110 125	Lv Ar	Cla	rksburg		Ar. 1	2 30 .		•••••	
		(DAKI	LAND	HAR		A DESCRIPTION OF THE OWNER OWNER OF THE OWNER OWNER OF THE OWNER				1				VISAL					1			
Lv. San Fr 16.00, 1	6.45,	17.00, 18	8.00. 18.	15, 19.00	, ±9.45, †	10.00. †1	1.00, ‡11	.15. 112.0	00. \$12.45	. 11.00.	0 Lv	Visalia.	8							25 *7 2	5 *9 30	*11 22	
12.00. 11 111.05	2.15.	13.00, 13	45. †4.	00, †5.00	. \$5.15. 16	5-00, ‡6-4	5. 17.00.	†8.00 . ‡8	15, †9.00	. ‡9.45.	0 Lv 10 Lv 21 Ar	Lemon (Cove .V	. E. 6	36 8 39	10 38	1 14	3 25	6 04	81		*11 22 11 45	
Lv. Oak	t7.00	Broad w 17.30, 6.00.	t8.00, t7.00.	*9.00, †1 \$7.30, †8	0.00, \$10.	30, *12.0 , ±10.30.	00, +1.00	. ‡1.30.	t2.00. *3.	00. †4.00.	0 Lv 11 Lv 21 Ar	Lemon (Exeter Visalia	Cove V	. E. . P. *5 . P. 5	15 7 11 37 7 34	*8 50 9 17 9 40	*11 25 11 52 12 15	*1 35 * 2 02 2 25	3 48 ±5 4 17 5 4 40 5	05 *6 1	9 *7 47 5 8 17 8 8 42	*8 32 8 57 9 20	*10 3 10 5 11 1
								† Daily	except	Sunday. 1	Sunday	only.	f Flag	stop							Stops t		
-						-		passen	gers. I	Stops on s	ignal to	receive	passe	ngers.	-			-					

r

18

S PP	ST	осктс	DN, N		CED,	EL ', F	, ALAMEDA, PORTAL, Y RESNO VILLE, POLLASKY,	OSEMI	TE	49 SOL	THEAT STATES
tion Miles	STATIONS	82 36 84 84 Daily Daily	8 5	at. 50	26 Daily	Miles	STATIONS	25 49 Daily Daily I	83 7 Sun.	241 Daily	241 Daily
14 4	Lv.San Francisco (Mkt. St. Depot Lv.Oakland Pier.	7 40 8 20	10 20 2 10 50 2	00 3 25 3	20 5 00	277	Lv.Fresno Lv.Madera	2 40 5 00 1	10 10 12 20	2 20 4 30	
187 01	Lv.Berkeley. Lv.Oakland (16th St.). Lv.West Berkeley	1 7 27 8 07	10 27 1	1 3	27 5 07	304	Lv.Berenda. Lv.Minturn.	5 45 1 f 6 00 f 1	10 50 1 10 11 03 1 24	5 00 .	
8 10 39 16 12 29 1	Lv. West Berkeley Lv. Richmond Lv. Valleio Junction	b 9 00 9 09	11 12		11	347	Lv.Livingston Lv.Turlock. Lv.Modesto	6 53 . 7 10	f 2 20		
12 32 1 10 36 1	Lv. Nichmond. Lv. Richmond. Lv. Vallejo Junction Lv. Port Costa. Lv. Martinez. Lv. Bay Point. Lv. Cornwall.	9 37 9 45	11 45 11 54	4	6 20 ···	379	Lv.Modesto. Lv.Ripon. Ar.Lathrop Ar.Tracy	a 4 57 7 34 1 7 51 5 30 8 10 1	2 29 3 11 3 29 2 54 3 50	No. 245	
20 42 I 30 50 I 46 55 I	Lv.Bay Point Lv.Cornwall. Lv.Antjoch	1 9 57 10 16 10 22	b 12 07 12 21 s 12 29	f 5	10 30 	0	Lv.Fresno		8 35 3 40	Daily . 8 35 .	
80 63 I 34 68 I 64 83	A. Cornwall. Lv. Antioch. Lv. Brentwood. Jv. Byron (Hot Springs) Ar. Tracy.	10 38	8 12 44 1 12 55	5	59	105 139	Lv.Kerman Lv.Mendota. Lv.Los Banos		9 08 4 13 9 50 4 30 0 50 5 35	10 00 .	Ex. Se
15 81	Lv.Oakland (First & Bdway)	1 8 16	9 39 2	34 4		160	Lv.Newman Ar.Tracy		1 36 6 15 2 48 7 25		12 30 4 30
32 11 1	.v.Alameda (Park St.) .v.Fruitvale .v.Niles.	8 23	9 47 2	24 4 1 42 4	13 4 43	401	Lv.Tracy Lv.Lathrop. Ar.Stockton	7 55 8 30 8 30 8 50 8 50	1 35 1 53 3 58 2 15 4 20		
352 42 1	v.Pleasanton	9 20	10 28 3 11 01 3 11 14 3	41 5 5	15 5 15 35 5 35 50 5 50	469	Ar.Sacramento	10 40 10 40	<u>3 10 6 00</u> 1 17 4 43 7 45		
301 01	Ar.Traey v.Sacramento	1	10 10	35 6 3	<u>5 5 15</u>	- 431	Ar.Livermore Ar.Pleasanton Ar.Niles		2 13 5 34 8 34 2 25 5 48 8 45 2 56 6 14 9 12 3 43 6 57 9 52	••••••••••••••••••••••••••••••••••••••	
23 48 L 26 57 A 64 68 A	v.Stockton Ar.Lathrop Ar.Tracy	11 30 11 50	12 04 4 12 24 4 12 51 4	00 6 4 17 7 1 37	17 6 47 10 7 10 7 30	462	Ar.Fruitvale		<u>3 43 6 57 9 52</u> 4 02 7 20 10 27		
1100 113	.v. Tracy .v.Newman .v.Los Banos.	1 10 10		55	7 40	- 100	1 0 11 1 15 1 1 0 1				
1761 175 1	N.Mendola.	1 50	17	50	9 15 Da	ily 416 00 421 05 429	Lv.Byron (Hot Springs) Lv.Brentwood	····· 9 25 ····· 9 35	2 02 4 52 2 13 5 03		
	Ar.Kerman. Ar. Fresno v.Traey.	3 10	1 45	40	f 10 42 2 11 05 3	05 429 10 434 442	Lv.Antioch. Lv.Cornwall Lv.Bay Point.	9 49 9 57 10 14 f	2 35 5 30 2 48 f 5 47		
26 94 L	v Lathrop	11 57 11 57	2 07 2 25	71	5	··· 448 ··· 452 ··· 455	Ar Oakland (First & Bdway) I.v. Tracy Lv. Byron (Hot Springs) Lv. Brentwood Lv. Antioch Lv. Antioch Lv. Antioch Lv. Ray Point Lv. Martinez Lv. Port Costa Lv. Vallejo Junction Lv. Vallejo Junction Lv. Richmond. Ar. West Berkeley Ar Barkeley	7 23 10 40 10 46	3 00 6 03 3 12 6 15	· · · · · · · · · · ·	
91 114 L 106 127 L 153 144 L	w.Modesto w.Turlock w.Atwater	12 29 12 29 12 56 12 56 1 29 1 1 29	2 44 3 25	· 75	2 30 5 30	0 460 468	Lv.Pinole Lv.Richmond	10 57 11 13 f	3 28 3 45 s 6 49		
171 152 L 242 168 L	v.Modesto v.Turlock v.Atwater v.Merced v.Minturn	1 50 1 50 (2 16 f 2 16	4 18	1 9 0 f 9 2	3 Ex.	Sun. 474 478	Ar. West Berkeley Ar.Oakland (16th St.). Ar. Berkeley.	8 10 11 34 s	3 55 4 05 7 07 4 40 7 40 11 00	·····	
278 185 L	v.Berenda v.Madera r.Fresno	2 30 2 30 2 43 2 43 3 20 3 20	5 07 5 25 6 10	10 0	5 10 0 12 0 12	05 480	Ar.Oakland Pier	0 10 12 01	4 12 7 15 10 10 4 48 7 48 10 38	and the second se	••••••
	YOSEMITE	VALLE	Y	0			FRESNO, HANFORD	, STRATTON	, COALINGA	001 4 05	i 7 17
* 82		ket St. Depot.	Ar. 4 48		3 4		11 05 9 14 9 Lv 11 18 9 25 15 Lv 11 31 9 38 20 Lv	Fowler	Lv. 9	36 3 41 25 3 24 15 3 12	6 50
85	53 7 Lv Oakland (16 37 32 Lv	th St.) ta	Ar. 4 05 Lv. 3 12		4 1	0 7 30 5 7 55	11 45 9 50 26 Lv 12 05 10 30 34 Lv	Traver Goshen Junc.	Lv. f9 Lv. 8	05 3 00 50 2 40	6 11
94 94 11 3	35 83 Lv Tracy.		Lv. 1 35		5 1	0 8 20 0 8 27 8 37	12 35 10 55 47 Lv 12 46 11 05 50 Lv 12 57 11 15 55 Lv	Hanford Armona Lemoore	Lv. 8	10 2 12 00 2 02 45 1 50	5 10 4 52
c 70	00 0 Lv	ito	Ar. 3 10 Lv. 2 07		4 3 30	f 8 41	1 00 f11 20 57 Lv 1 03 f11 22 58 Lv	Heinlen		41 1 13	4 37 4 21
* 11 3	30 48 Lv. Lodi . 30 48 Lv. Stockto 50 58 Ar. Lathro		Lv. 1 48 Lv. 1 19		3 55	9 16	66 Ar	Stratton	Lv.	05	1a 4 00
11 5	57 94 Lv Lathroj	p	Ar. 12 55 Ar. 12 54 Lv. 12 28		\$12 4 12 5	9 50	12 35 89 Ar	Coalinga Alcalde	Lv. * 6	30	*3 30 1 25
12 2	30 01 Lv Los Ange	eles	Ar. 7 05	<u></u>	FRES	B	SALIA, PORTERVILLE, AKERSFIELD	A CONTRACTOR OF	SNO, SANGE	R, COA	LINGA
80	08 78 Lv	eld	Ar. 3 33 Ar. 7 30		* 3 25 * 8 5		Fresno Ar. 10 00 7 Fowler Ly 9 26	17	0 Lv Fresh	0 Ar	8 30 8 70
12 2	20 277 Lv. Fresno 50 332 Ar. Merced	••••••••••••••••••••••••••••••••••••••	Lv. * 1 50		3 50 9 2 4 00 9 3	5 15 Lv 8 20 Lv		37 6 54 8 00 23 7 29 8 24	14 Lv Sange 24 Lv Reedle	r Ar.	8 30 8 30 8 00 7 56 7 40 7 39 7 29 7 30 6 43 6 45
* 23	YOSEMITE VALL 30 0 Lv. Merced 36 18 Lv. Snelling		Ar. 11 00	1	4 10 9 50 4 25 10 30 4 44 10 50	0 26 Lv 0 34 Lv 0 41 Lv	Fresno Ar. 10 00 7 Fowler Lv. 9 36 6 Kingsburg Lv. 9 15 6 Kingsburg Lv. 9 15 6 Goshen June Lv. 9 15 6 Goshen June Lv. 8 50 5 1 <td>55 8 17 9 30 10 18 22 f 9 30</td> <td>5 30 Lv Dinub 52 Lv Exeter 5 55 Lv Giant 0</td> <td> Ar.</td> <td>6 30 1 6 37</td>	55 8 17 9 30 10 18 22 f 9 30	5 30 Lv Dinub 52 Lv Exeter 5 55 Lv Giant 0	Ar.	6 30 1 6 37
3 2	16 18 Lv. Snelling 20 24 Lv. Merced Fr 51 37 Lv. Pleasent Vs 26 49 Lv. Bagby	ulls	Lv. 10 22 Lv. 10 10		4 56 11 0 5 06 11 1	0 47 Lv 0 51 Lv	Farmersville . Lv. f 8 19 4 Exeter Lv. 8 10 4	56 8 27 9 38 40 8 42 9 50	8 56 Lv., Farmers 0 62 Lv., Visali	ville . Ar.	6 15 6 15
4 2	26 49 Lv. Bagby 20 78 Ar El Porta		Lv. 9 32 Lv 9 00 Lv * 7 10		5 47 11 4	81 Lv	Terra Bella . Lv. f 7 15	== 11 05	5 86 LvArmon	rdAr.	
	YOSEMITE S	al	Ar. 5 00		6 58 7 16	. 104 Lv	Famoso Lv. 6 17 Saco	11 15	5 91 Lv Lemoo 5 110 Lv Huror 123 Lv Ora	re Ar.	4 42
11 0	00 12 Ar. Sentinel H		Ar. 5 00 Lv. * 2 00		7 30	124 Ar	Bakersfield I.v. * 5 50	12 3	5 125 Ar. Coaling	aLv.	* 3 30