	O, ROCK ISLAND & PACIFIC RAILW
<u> </u>	HICAGO, ROCK ISLAND & GULF RAILWAY Second district
EL P	ASO-AMARILLO DIVISIO
	-TIME TABLE-N
Taking	g Effect Sunday, May 31, 1925, at 12:01 A. M. CENTRAL TIME
	g Effect Sunday, May 31, 1925, at 12:01 A. M.
Supe	g Effect Sunday, May 31, 1925, at 12:01 A. M. CENTRAL TIME
Supe NOT	g Effect Sunday, May 31, 1925, at 12:01 A. M. CENTRAL TIME erseding El Paso-Amarillo Division Time Table No. 7.
Supe NOT	g Effect Sunday, May 31, 1925, at 12:01 A. M. CENTRAL TIME erseding El Paso-Amarillo Division Time Table No. 7. E IMPORTANT CHANGES IN TIME TABLE RULES. ce of Employes, not for the information of the public. The Co

4

:}

AY

DN 10. 8.

# Company reserves

H. P. GREENOUGH, Superintendent.

J. C. COLE, Master Mechanic.

SECOND CLASS

99

THIRD CLASS

81

## MAIN LINE

SUB-DIVISION 39

STATIONS

		E	A
FII	RST CL	ASS	
2	4	2	
_			

12

•स्

91

FIRST CLASS

11

1

3

Jackar Jackar Ardiolari       Datin Present Detucation Present Prese	9.15 10.00	0 10.10	3.45	4.00	4.20			SCHEDULE TIME	"	<u> </u>			4.00	3.45	4.4
$ \begin{array}{c c c c c c c c c c c c c c c c c c c $			* ******				<u> </u>								-,
Image: Part of the					-			126.6 LEAVE				_	Daily	Daily	Daily
Build AF       Daily       Daily <thdaily< th="">       Daily       Daily       &lt;</thdaily<>	4.45 11.30 PM PM	) <u>6.10</u> PM	7.35 PM	5.20 PM	1 8.50 AM	54	799	NPRATTTO	797	298.0	126.6	FWT	8.20 AM	10.50 AM	9.0 PM
$ \begin{array}{ c c c c c c c c c c c c c c c c c c c$			7.20	g 5.07	1 8.33 12-80	1		A NATRONA					g 8.33	11.00 92	f 9.1 98
And Party       Daily       Daily <thdaily< th="">       Daily</thdaily<>	4.00 10.50	<b>4.55</b> 11	7.10	1 <b>4.55</b> 91	\$ 8.23	67	33	Mo. Pac. CrossingU2	2 784 2	1	1		1		s 9.30
Daily 7:30 8uday       Daily 7:45       Daily 7:45 <thdaily 7:45       Daily 7:45       Da</thdaily 		***	, , ,	•	·				K		i				
$\begin{array}{c c c c c c c c c c c c c c c c c c c $	s 3.30 10,25	5 4.15	1	1		1		6.3 TURON				w	1	1	
$\begin{array}{c c c c c c c c c c c c c c c c c c c $		-		┙	-	66	31	8.7 NO	770	271.2	99.9		1 9.12	11.35	99 s10.0
Number       Numer       Numer       Numer <td>s 2.25 9.15</td> <td>•</td> <td></td> <td>94</td> <td></td> <td></td> <td>34</td> <td>RT</td> <td></td> <td></td> <td>91.2</td> <td>W</td> <td>1</td> <td>1</td> <td></td>	s 2.25 9.15	•		94			34	RT			91.2	W	1	1	
$\begin{array}{c c c c c c c c c c c c c c c c c c c $		i		1	1		21	GR						AM 11.59	\$10.3
$\begin{array}{c c c c c c c c c c c c c c c c c c c $		92 2.30	1		1		-	3.5 WHITESIDE			1 .		}	PM 12.05	10.3
Daily       Daily <th< td=""><td>1.30 8.05</td><td>2 2 2 1</td><td>6.12</td><td>3.45</td><td>7.00</td><td>83</td><td>137</td><td>0.5</td><td></td><td>·</td><td>1</td><td></td><td>9.46</td><td>12.10</td><td>10.4</td></th<>	1.30 8.05	2 2 2 1	6.12	3.45	7.00	83	137	0.5		·	1		9.46	12.10	10.4
Image       Image <th< td=""><td></td><td></td><td></td><td>••</td><td>-</td><td> </td><td>·</td><td>0.4</td><td></td><td></td><td></td><td></td><td></td><td></td><td></td></th<>				••	-		·	0.4							
$\begin{array}{ c c c c c c c c c c c c c c c c c c c$	3 1.20 7.55	5 2.05	g 6.08	\$ 3.40	s 7.05	116	328	0.7				FWY	s 9.55	g12.18	s10.5
$\begin{array}{ c c c c c c c c c c c c c c c c c c c$	······							Mo. Pac. Crossing							
Maily Ba.       Daily										243.3	á –		•		
Mandar       Daily       <	12.30 7.00	1.30	<b>5.5</b> 2 94	<b>3.26</b>	6.42	56		IMOGENE		239.6	68.2		10.08	12.30	11.
$\begin{array}{c c c c c c c c c c c c c c c c c c c $	PM 80	1			11 A.	1		DM MEDORA TO	734		1		110.15	812.38 81	s11.
$\begin{array}{c c c c c c c c c c c c c c c c c c c $	<u>AWI</u> 94	2-00								·			•		
$\begin{array}{ c c c c c c c c c c c c c c c c c c c$		PM 12.48	g 5.36	\$ 3.10	s 6.26	67	34		728	229.4	58.0		\$10.25	g12.48	\$11.
$\begin{array}{ c c c c c c c c c c c c c c c c c c c$	11.35 5.45	12.15	g 5.26	\$ 3.01	f 6.16		27	5.0 GVGROVELAND	723	1	52.9	w	f10.35	812.57	f11.
$\begin{array}{c c c c c c c c c c c c c c c c c c c $	12 3-92	AM	\$2-98	- 2.50				1.4 Mo. Pac. Crossing III			1				
$\begin{array}{c c c c c c c c c c c c c c c c c c c $		11 50	<b>₽ E 1</b> E	8 2 50	8 6 05	55	52	MC MCPHERSON TO	716	1	1		81 810 50	g 1.08	PM 811
$\begin{array}{c c c c c c c c c c c c c c c c c c c $		12		80				- <u> </u>		017.9	46.9	-	·		
$\begin{array}{c c c c c c c c c c c c c c c c c c c $			1		1	1		GAGALVA		ł	1	1	f11.03	1	AN 812
$\begin{array}{c c c c c c c c c c c c c c c c c c c $	39.45 4.05					1		CN CANTON TO	703		1			4	
$\begin{array}{c c c c c c c c c c c c c c c c c c c $		E Contraction of the second se	g 4.29 80	1 2.00				DADUTHAMTC	697				1	1	
$\begin{array}{c c c c c c c c c c c c c c c c c c c $	s 8.30 2.40	9.08	1	}			42		684		1	1	1	g 2.10	1
$\begin{array}{c c c c c c c c c c c c c c c c c c c $	8 8.05 <b>2,20</b>	8.45						NA						g 2.20	
$\begin{array}{c c c c c c c c c c c c c c c c c c c $								A. T. & S. F. Crossing		177.5				99	
Daily Ex. Daily Daily Daily Daily Daily Daily Daily Correct Co	1 11			1.30	98 4.40			4.4 RISHRI	675	175.8	4.4			i	1
baily Ex. Daily Daily Daily Daily Daily Daily Co LEAVE	AM PM 7.30 1.30	AM 8.00	PM 3.50	PM 1.20	AM 4.30		856	RI	670	171.4		FWTY	PM 12-20	PM 2.35	AB 1.
	Sunday Daily	Daily	Daily	Daily		02	00	LEAVE	ώZ	25		F=F= 2			
Kan. City Californial Golden   ö   ö   ö   odd   Inne Table Ro. 5   dod   dod     Local Tucum- Freight   Gold Ball   State   Passenger   b   b   b   c   dod   dod<				.		apac dins	ther		tatio	Р.Ч.	lista. erin	uel, nd p			
	Local Tucum- Freight cari	Gold Ball	State	Passenger	Passenger		A11		der a	Dist St. J	stor	Wat Tab	Passenger	State Limited	Passen
	Kan. Cit		Golden			ы	20	Time Table No. 8	1	lose	Б.	e.		Golden	1

C. R. I. & P.-El Paso-Amarillo Division.

# STWARD

S	SEC	ASS	THIRD CLASS	
2	92	94	98	80
ssenger	Los Angeles and El Paso Gold Ball Freight	Los Angeles and El Paso Gold Ball Freight	Los Angeles and El Paso Gold Ball Freight	Local Freight
AM 1.50	PM 9.00	PM 9.50	AM 1 4.20	PM 5.45
1.38	8.40	9.30	4.00	5.25
1.33	8.30	9.20	3.45	\$ 5.15
1.16	8.00	9.00	3.25	s 4,50
12.59	7.35	8.40	3.05	8 <b>4.29</b> 99
12.42	7.00	8.18	2.45	1 3.40
12.25 AM	6.25	7.55	2.25	s 3.10
12.11	5.45	7.35	2.05	s 2.37
РМ 11.54	<sup>3-99</sup> 5.15	7.00	1.40	s 1.55
11.36	4.30	6.40 99	1.20	s 1.20
11.26	4.15	6.20	1.05	s12.48
11.14 11.08	3.50 11 <b>3.26</b>	6.02 3 <b>5.52</b>	12.45 12.35	PM 81 s12.15 AM 11.59
10.55	2.55	5.00	AM 12.15	\$11.45
10.43	91 <b>2.20</b>	4.25	PM 11.50	11.05
10.38	2.10	4.15	11.40	f10.55
10.30	81 1.55		11.30	\$10.40
10.17	1.30	4.00 91 3.20	11.10	\$10.15
- 99		81		
10.00	1.05 12.35	<b>2.45</b> 2.25	10.45 99 10.25	s 9.45 s 9.20
9.47		2.20	10.25	\$ 9.20
9.30	PM 12.05	2.05	9.55	s 8.55
9.15 98	AM 11.30 4	1.45	9.30	1-12 1 8.33
98 9.05 PM	11.00 AM	1.25 PM	9.05 PM	7.45 AM
Daily	Daily	Daily	Daily	Daily Except Sunday
26.6	12.7	15.1	17.4	12.7
4.45	10.00	8.25	7.15	10.00

		V	VEST	WAI	RD					MAIN LINE							EAS	STW	ARD			
	THIRD CLASS			FIR	ST CL	ASS			1	SUB-DIVISION 40					FI	RST CL	ASS	SEC	OND CI	LASS	THIRD CLASS	
-	83	91	99	3	11	1		ks		STATIONS		lstance Joseph			12	4	2	94	98	92	82	
-	Local Freight	California Gold Ball Freight	Kan. City Tucum- cari Red Ball	Golden State Limited	Passenger	Passenger	Capacity of Sidings	Capacity of Other Traci		Time Table No. 8 May 31, 1925	Station Numbers	M. P. Dista from St. Jo	Distance from Pratt	Fuel, Water, Turn Table and Wye	Passenger	Golden State Limited	Passenger	Los Angeles and El Paso	Los Angeles and El Paso Gold Ball	Los Angeles and El Paso	Local Freight	
[	Daily Ex. Sunday	Daily	Daily	Daily	Daily	Daily	บ็ซี	రిరే	LEA	/E	55	×.	āä	4e 8				Freight	Freight	Freight		
	AM 7.15	PM 7.00	AM 1.00	РМ <b>7.45</b> 98	PM 5.30	AM 9,15	54	799	N	PRATTTO 4.6 SMALLEY		298.0		FWT	AM 8-10		1 8.35	1	1 91	AM 1 9.00	PM 4.45	
	7.33 s <b>7.54</b> 12	7.30 98 8.06	1.20 1.40	7.55 <b>8.06</b> 2-91	5.40 g 5.52	9.27 s 9.37	77 55	41	cu	4.5 CULLISONTO	802 806	302.6 307.1	4.6 9.1		8.01 83 8 <b>7.54</b>	10.25 10.19	8.16 3-91 s <b>8.06</b>	12.40 12.30	<b>7.30</b> 7.15	8.45 8.35	4.20 s 4.05	
	s 8.20	8.35	2.05	2-91 8-17	g <b>6.0</b> 0	s 9.47	55	37	<b>WF</b>	7.1 WELLSFORD		314.2	16.2	w	g 7.42	10,08	s 7.52	12.14	6.55	8.20	1 1	
1	8 8.50 1 9.15	8.50 9.05	2.20 2.35	8.25 8.32	f 6.06 6.13	s <b>10.02</b> 4 f10.12	55 55				817 823	318.6 324.0	20.6 26.0		1 7.35 92 7.28	<b>10.02</b> 9.55	s 7.44 7.33	12.03 AM 11.50	6.45 6.35	7.50 12 <b>7.28</b>	s 3.05 f 2.25	
8	f 9.15 9.45 \$10.20	9.25	2.55	8.42			55			4.6 GREENSBURG			30.6	w	1 7.22	9.45	s 7.27	11.40	6.25	7.10	1 1	
-	10.40	9.40	3.10	8.50	6.32	10.30	77	40	-	5.5	832	334.1	36.1		7.10	9.35	7.15	11.30	5.55	6.45	1 1.30 PM	
	s11.15 94 s11.55	4	3.25 4.20		g 6.40 f 6.55	s10.40	62 107	37 160	MU BU		1	338.9 347.9	40.9	FWY	g 7.04 f 6.50	9.25 9.10	11	11.15 10.55	5.45 5.20	6.30	s 1.15 AM 83	
	s11.55 AM 82 s12.20 PM	11.50 PM	4.45	1 1	g 7.10	1 94-561	60	27		7.1 KINGSDOWN	1	355.0	57.0		g 6.38	8.58	\$ 6.35	10.15	5.00	5.45 99 <b>4.45</b>		
	\$12.45	12.20 AM	5.10	1 1	g 7.25	s11.22	55	1			1 .	362.8	64.8		g 6.26	8.45	s 6.18	9.50	4.40		s11.22	
	s 1.15 1.30	12.45 1.05	5.35 <b>6,03</b>	9.56 10.05	f 7.40 7.52		58 77		MI	MINEOLATO 6.0 		370.0 376.0	72.0 78.0	w	6.14 99 <b>6.03</b>	8.32 8.22	\$ 6.02 5.50	9.30 9.05	4.20 4.00	3.45	\$10.40 10.15	
-	s 1.55	1.20	6.23	10.15	f 8.04	\$11.55 AM	55	61	- F	4.8	879	380.8	82.8		f 5.50	8.10	s 5.40	8.40	3.40	2.45	\$10.00	
	s 2.30	2.10	7.00	10.28	1 8.26	\$1 <u>2.1</u> 2 PM	55			10.2 MEADETO 5.5	890	ł	93.0	w	f 5.35	7.55	s 5.23	8.10 4-99 7.43	3.20	2.10	s 9.10	
	s <b>3.05</b> 98 s 4.00	2.40 3.10	7.43 4-94 8.15	10.41 10.55	8.37 1 8.55	f12.23	55 55			MISSLER. 9.9 PLAINS TO	. 896	396.5 406.4	98.5 108.4		5.23 f 5.10	<b>7.43</b>	f 5 10	<b>7.43</b> 7.10	<b>3.05</b> 2.45	1.40 1.10	f 8.40 99 s <b>8.15</b>	
1	s 4,42	3.35	8.15 82 8.55		g 9.10		69	28		6.8 KISMET		1	115.2	w	g 4.58	7.20	s 4.55 83 s <b>4.42</b>	6.55	2.30	12.50	s 7.55	
1	\$ 5.05	4.00	9.25		g 9.25	1	55	1		8.0 ARKALONTO 4.9 HAYNE	1		123.2		g 4.48 91	7.07	1 4.27	6.35	2.05	12.20	s 7.30	
	\$ 5.25 5.45 PM	4.38 12 5.15 AM	10.05 11.00 AM	11.30 11.45 PM 92	9.40 10.00 PM		55 95	1		B.1 LIBERALTO	925 933	426.1 434.2	128.1 136.2	FWTY	4.38 4.25 AM	6.58 82 <b>6.45</b> AM	1 4.17 4.05 PM	6.20 6.00 AM	1.50 1.30 PM	12.05 PM 8 11.45 PM	f 7.15 4 6.55 AM	
-	PM.	AM	AM	PM 92	PM	PM 98									AM Daily	AM Daily	PM Daily	AM Daily	Daily	 Daily	AM Daily Ex. Sunday	
-	13.0	13.2	13.6	34.0	30.3	32.0				136.2 LEAVE					36.3							
	10.30	-}							-	SCHEDULE TIME			1	<u> </u>	3.45		4,30	6.55	6.15	9.15	9.50	
						WES	STV	NA.	RD	DODGE CITY BR.	AN	CH		EA	STW	ARD	)					
						Se	cond lass			SUB-DIVISION 40A						cond lass			· · · · · · · · · · · · · · · · · · ·			
							61	j.	cks cks	STATIONS			losep	klin		62	Т. І	M. BRY	DEN. C	hief Dis	natcher. F	ratt, Kansas.
<b>F. McHUGH, Trainma</b>	ster.						ixed	city_ gs	city r Tre	<b>Time Table No. 8</b> May 31, 1925		bers	Dist St. J	Buc	W Tab				•	-	-	-
	ratt, K	ansas.					ily Ex. nday	Capacity_of Sidings	Capacity of Other Track	LEAVE		Station Number	M. P. Distance from St. Joseph	Distance from Bucklin	Fuel, Water, Turn Table and Wye Z	lixed	15. H	s. PIPK	IN, NIG	nt Chief	Dispatch	er, Pratt, Kan
. C. McCULLOUGH, Ro	ad For	eman of	f Equip	ment,		]	1,00	107	160	BUBUCKLIN	то		347.9			РМ 6-15	C. 1	D. WILI G. DOU	LIAMSO GLAS	<b>N</b> ,		
	ratt, K			·				15	48	8.5 HFFORD	то		356.4	8.5	8	5.40	<b>R</b> . <i>I</i>	A. SPIE	CKER,		Diamat-t-t-	
Herington to Liberal	and D	odge Cit	y Branc	h.			1.40 2.05 M 2.30	•••••	19 10	9.3 WIROADS' 7.7 SOUTH DODGE			365.7 373.4	17.8 25.5		5.00 4.35	Т. (	B. JOHN C. FARI	RELL,		Dispatche	rs, Pratt, Kan
-		-	-				2.30 2.45 M	•••••		RHDODGE CITY	то		374.4	25.5 26.5	1	4.35 4.30 PM	<b>H</b> . 1	B. TOW E. MINI	NSLEY,	,		
							-1/1									ily Ex. inday				,		
							15.1			26.5 LE	AVE					15.1						
							1.45			SCHEDULE TIME				[		1.45						

C. R. I. & P.-El Paso-Amarillo Division.

, Pratt, Kansas.

, Pratt, Kansas.

.

## WESTWARD

THIRD CLASS	SECC CLA		FIF	RST CLA	ASS			SUB-DIVISION 41		•			FIR	ST CLA	ASS	SEC	OND CL	ASS	THIRD CLASS
85	99	91	3	11	1			STATIONS		e dd			12	4	2	98	92	94	84
Local Freight	Kan. City Tucum- cari Red Ball	California Gold Bail Freight	Golden State Limited	Passenger	Passenger	Capacity of Sidings	Capacity of Other Tracks	Time Table No. 8 May 31, 1925	Station Numbers	M. P. Distance from St. Joseph	Distance from Liberal	Fuel, Water, Turn Table and Wye	Passenger	Golden State Limited	Passenger	Los Angeles and El Paso	Los Angeles and El Paso	Los Angeles and El Paso	Local Freight
Tuesday Thursday Saturday	Daily	Daily	Daily	Daily	Daily	Cap Sidi	0C th OC	LEAVE	Staf	f. M.	Dist fror	Fue		Limited		Gold Ball Freight	El Paso Gold Ball Freight	Gold Ball Freight	
AM 7.90	PM	AM	PM	PM	PM			C. R. I. & P. Ry.					AM 4.15	AM 85	PM 1 3.40	PM	PM 9.25	AM 5.20	PM 2.40
7.00 7.15	12.01 12.15	6.00 <b>6,27</b>	11.50 PM	10.10 10.19	1.55 2.04	95 77	1500	RALIBERALTO 5.8 STONE	000	434.2		FWTY	4.15 4.00	AM 85 6.40 91		12.30 PM 99	9.25 9.00	5.20 5.02	1
\$ 7.45	98 12,40	4 6.45	12.01 AM 12.08	f10.29		55	39	4.0 ROTYRONE	939 943	440.0 444.0	5.8 9.8		4.00 f 3.53	<b>6.27</b> 6.20	3.27 s 3.20	12.15 AM 11.59	9.00	4.50	2.25 1 s 2.12
s 8.40	1.35 84	7.20	12.23	\$10.48	s 2.12 84 s 2.30	55		HOHOOKERTO		454.3	20.1	w	\$ 3.38	6.03	\$ 3.04	11.20	8.05	4.25	s 2,12 99 s 1.35
s 9.15	<b>2.47</b>	7.55	12.38	g11.05	s 2,47 2-99	55	21		963	464.6	30.4		g 3.23	5.45	1-99 s <b>2.47</b>	10.45 85	7.25	3.55	PM s12.20 AM
s10.15	3.30	8.30	12.54	\$11.23	s 3.06	55	80	9.0 GYGUYMONTC 6.3	972	473.6	39.4	w	s 3.08	5·29	s 2.30	10.15	6.50	3.30	s11.55
10.30	3.50	8.50	1.03	11.32	3.16	55		JUNIOR	. 978	479.9	45.7		2.57 94	5.17	2.13	9.48 91	6.25	3.15	11.10
\$11.05 AM	4.30	9.30 98	1.18	f11.45 PM	\$ 3.30	102		4.2 FMTC 10.2		484.1	49.9	FW	1 2.50	5.08	s 2.06	9.30	6.10	2.50	s11.00 91
s1 <u>2.10</u> PM	5.30 PM 92	10.20 AM 84	1.36 AM	\$12.05 AM	s 3.53 PM	74	65	НМТЕХНОМАТС ———————————————————————————————	993	494.3	60.1	Y	s 2.35 AM	4.50 AM	s 1.50 PM	8.55 AM	5.30 PM	2.15 AM	s10.20 AM
								SUB-DIVISION 5	-										
PM \$12.10	PM 5.30 92	AM	AM 1.36	AM \$12.05	PM 8 3.53	74	65	С. R. I. & G. Ry. НМТЕХНОМА	000	494.3	60.1	Y	AM \$ 2.35	AM 4.50	PM	AM 8.55	PM 99	AM	AM 91
f12.35	92 92 6.05	10,20 84 10,55		12.03	\$ 3.53 f 4.10	55	27	HMTEXHOMATC 10.0 .STEVENS	993 1003	494.3 504.3	60.1 70.1	w		4.30	\$ 1.50 f 1.32	8.25	<b>5.30</b> 4.55	2.15 1.50	\$10.20 1 9.10
s 1,18	6.45	11.40 AM	1.50 94 2.05	f12.39	s 4.30	55	27	9.9 DFTC		514.2	80.0		2.19 f <b>2.05</b>	4.15	f 1.32 85 8 <b>1.18</b>	8.00	4.30	1.15	\$ 8.45
1.45	7.05	12.10 PM	2.14	12.48 94	4.40	77			1020	520.0	85.8	-	1.54	4.05	1.09 91	7.45	3.50	12.481	8.02
1 2.20	7.30	PM 1.01	2.25	94 12.58	1 4.50	55	22	6.0 CONLEN	1025	526.0	91.8	w	1.45	3.55	<sup>91</sup> f 1.01	7.30	3.35	1	
2.35	7.45	1.20	2.32	1.06	4.58	82		4.9 IRWIN 5.2	. 1030	530.9	96.7		1.38	3.45	12.53	7.10	3.15 85	12.20 AM 12.01 PM	7.35
f 3.00	8.05	1.35	2.40	1.14	1 5.06	55	19		1035	536.1	101.9		1.31 11	3.37	<b>1</b> 12.46	6.54	3.00	11.44	f 7.25
3.20	8.20	1.45	2.46	1.25 12	5.12	55	4	HITT 5.4	. 1039	540.0	105. <b>8</b>		1.25	3.30	12.39	6.42	2.47 91	11.32	7 15
3.45 PM	8.50 PM	2.15 PM 92	3.00 AM 4	1.35 AM	5.25 PM	85	726	DADALHARTTC	0 1044	545.4	111.2	FWTY	1.15 AM	3.20 AM	12.30 PM	6.25 AM	2.30 PM	11.15 PM	
								111.2 LEAVE					Daily	Daily	Daily	Daily	Daily	Daily	Monday Wed. Friday
12.7	12.6	13.4	35.1	32.5	31.8			AVERAGE SPEED PER HOUR					37.7	33.3	35.1	18.3	16.1	18.3	14.5
8.45	8.49	8.15	3.10	3.25	3.30			SCHEDULE TIME					3.00	3.20	3.10	6.05	6.55	6.05	7.40

MAIN LINE

C. R. I. & P. and C. R. I. & G.-El Paso-Amarillo Division.

# EASTWARD

3

	W	EST	WAR	2D				MAIN LINE							EAS	STW/	ARD		
THIRD CLASS	SECC CLA		FIR	ST CL	ASS			SUB-DIVISION 6					FIR	RST CLA	188	SEC	OND CL	ASS	THIRD CLASS
87	99	91	1	3	11		IJ	STATIONS		eph bph	4	_	4	2	12	98	92	94	86
Freight	Kan. City Tucum- cari Red Ball	California Gold Ball Freight	Passenger	Golden State Limited	Passenger	Capacity of Sidings	Capacity of Other Tracks	Time Table No. 8 May 31, 1925	Station Numbers	P. Distance m St. Joseph	Distance from Dalhar	Fuel, Water, Turn Table and Wye	Golden State Limited	Passenger	Passenger	Los Angeles and El Paso	Los Angeles and El Paso	Los Angeles and El Paso	Local Freight
Monday Wed. Friday	Daily	Daily	Daily	Daily	Daily	Side	00	LEAVE	Sta Nu	M. P. from !	di 10 10	n H H H				Gold Ball Freight	Gold Ball Freight	Gold Ball Freight	
AM 8.00	РМ 10.20 94	РМ 3.30	PM 5.35	AM 3.10 4	AM 1.45	85	726	C. R. I. & G. Ry. DADALHART	0 1044	545.4 545.5	0.1	FWTY	AM 3 3.10	РМ 12-25	AM 1.05	AM 5.25	PM 1.05	PM 99 10.00	PM 1.45
f 8.15	10.35	3.50	5.43	3.19	1.54	55		4.9 	1049	550.4	5.0		2.55	12.12 PM f12.05 AM	12.50	5.13	12.45	9.35	f 1.25
t 8.30 8.42	10.50 11.02	4.05 4.17	f 5.50 5.58	3.26 3.34	g 2.02 2.10	55 77	24		. <b>1054</b>	555.1 560.8	9.7		2.47 2.37	$112.05 \\ AM \\ 11.57$	g12.43 12.35	5.03 4.50	12.30 PM 12.12	9.25 9.13	f 1.15 1.02
s 9.10 9.17 s10.00	11.25 11.32 PM <b>12.10</b>	4.45 4.55 5.35	s 6.07 6.12 s 6.27	3.44 3.49 <b>4.05</b> 98	g <b>2.27</b> 4 2.33 g 2.47	77 55	17 17 16	AY MIDDLEWATER	. 1069	566.6 570.5 578.4	21.2 25.1 33.0	W	<sup>11</sup> 2.27 2.19 2.05	92 \$ <b>11.49</b> 11.43 \$11.30	g12.27 12.22 99 g1 <b>2.10</b> AM	4.37 4.30 <b>4.05</b>	AM 2 11.49 11.30 10.55 87	9.00 8.45 8.15	\$12.45 12.30 PM \$12.05 AM
10.35 92 10 43 AM	12.10 AM 12 12.53 12.58 AM	6.00 6.05 PM	6.38 6.41 PM	4.16 4.19 AM	2.58 3.01 AM	55		6.0 EXIT	1083 1085	584.4 586.4	39.0 41.0		1.55 1.52 AM	11.20 11.17 AM	12.01 PM 11.58 PM	3.37 3.32 AM	10.35 10.30 AM	8.00 7.55 PM	f11.40 11.35 AM
AM	AM	PM 6.05	РМ	AM	АМ			SUB-DIVISION 42 C. R. I. & P. Ry.					АМ	AM	РМ	АМ	AM 10-30	PM_	AM
AM 10.43 <b>\$11.10</b> \$11.40	AM 12.58 <b>1,45</b> <b>2,35</b> 98	6.30	PM 6.41 s 6.53 s 7.07 91-94	AM 4.19 4.31 4.44	AM 3.01 1 3,12 98 3.24	77	34 10	ВВАУО 4.4 UN	1085 D 1089 1096	586.4 590.8 598.9	41.0 45.4 53.5	W Y	AM 1.52 99 1 <b>.45</b> 1.32	AM 11.17 86-87 \$ <b>11.10</b> \$10.55	PM 11.58 11.52 11.39	AM 3.32 11 <b>3.12</b> 99 <b>2.35</b>	10.30 10.15 9.40	7.55 7.40 1-91 <b>7.07</b>	11 <sub>2</sub> 35 s11.10 s10.05
11.53 AM 112.03 PM 112.20	98 2.45 2.52 3.03	7.07 1-94 7.25 7.35 7.55	7.12 f 7.16	4.49 4.53 5.02	3.29 3.33 3.42	22 55 56	115 14	2.9 	1099 1103 1109	601.8 604.5 610.0	56.4 59.1 64.6		1.26 1.22 1.13	10.48 f10.44 f10.35	11.33 11.29 11.21	2.21 2.15 2.00	9.15 9.05 8.50	6.48 6.40 6.25	9.40 f 9.30 f 9.10
\$ 1.00	3.03 3.20	8.20	s 7.35	5.12		50 77	31	0A	) 1114	615.3	69.9	w	1.04			1.40	8.30	6.10	s 8.50
f 1.40 f 2.00 2.30	<b>4.04</b> 11 4.30 4.55	9.05 9.25 9.55	7.47 f 7.54 8.04	5.27 5.35 5.47	<b>4.04</b> 99 g 4.11 4.20	54 55 56	13		1120 1124 1129	621.3 625.8 631.5	75.9 80.4 86.1		12.52 12.46 12.37	10-12 f10.06 9.57	11.01 g10.55 10.47	1. <b>15</b> 1.05 12.52	8.05 7.55 7.40	5.45 5.35 5.20	f 8.05
2.50 2.50 3.00 PM		10.15	i		4.29	90	1928	5.3 LAKE JUNCTION 1.7 CATUCUMCARI	. 1135	636.8	91.4		12,27	9.47	10,37		7.25 86 <b>7.20</b> AM	5.05 5.00 PM	
								93.1 LEAVE					Daily	Daily	Daily	Daily	Daily	Daily	Tuesday Thursday Saturday
13.3		13.1		-i				AVERAGE SPEED PER HOUR					33.8	34.9 2.40	37.2 2.30	18.6 5.00	16.2 5.45	18.6 5.00	14.9 6.15
 7.00	7.10	7.05	2.45	2.55	2.50	L		ISCHEDULE TIME		1			2.45	2.40	2.30	0.00	0.40	0.00	0.10

H. E. McMULLEN, Trainmaster, Dalhart, Texas.

Liberal to Tucumcari. J. A. EBECK, Road Foreman of Equipment, Dalhart, Texas.

W. S. PHILLIPS, Chief Dispatcher, Dalhart, Texas. M. L. ELLIS, Night Chief Dispatcher, Dalhart, Texas.


I. C. LEGER,

R. S. HOLMES, C. F. LAYMAN, Dispatchers, Dalhart, Texas.

F. E. HUSER,

			MAIN LINE			2D	WAR	EST	W	
	-		SUB-DIVISION 3		[	CLASS	FIRST	Second Class	THIRD CLASS	ľ
			STATIONS			43	41	991	87	-
M. P. Distance from Memphis from Sayre from Sayre	Station Numbers		Time Table No. 8 May 31, 1925	Capacity of Other Tracks	Capacity of Sidings	Passenger	Memphis Galifornian	California Oklahoma Louisiana Gold and Eed Ball	Local Freight	
M. P. from P.	Stat Nun		LEAVE	Capa	Capa Sidir	Daily	Daily	Daily	Tuesday Thursday Saturday	- - 1
627.0	z627	то		355	61	AM 1.45	AM 11.35	PM 7.30	AM 7.00	
634.7 7.7	<b>z63</b> 5		7.7 HEXT RANCH		51	f 2.04	f11.51 AM	8.05	1 7.25	
641.0 14.0	z641	то	6.3 RIERICK	64	30	s 2.19	s12.07 PM	8.35	s 8.15	
648.7 21.7	z649	то	7.7 XOTEXOLA	34	52	\$ 2.39	s12.21	9.07	s 8.50	
649.5										
649.9 22.9	z650	то	BOBENONINE		35	2.42	f12.24	9.12	f 8.55	
654.0 27.0	z654		4.1 FULLER		51	1 2.52 992	f12.31	9.28	1 9.07	
664.4 37.4	z665	то		36	51	s 3.18	s12.52	10.15	\$10.20	
L 670.5 43.5	<b>z</b> 671		6.1 LIBLA	18	50	1 3.31	f 1.05	10,56	f10.50	
677.0 50.0	z677	то	6.5 MSRAMSDELL	5	46	1 3.46	f 1.18	11.23	\$11.15	
8 682.7 55.7	z682		5.7 WHITED SPUR		10	3.58	1.31	11.45 PM	11.35 AM	
				-	·		-			-
1 1 1		ТО	87	66	51	\$ 4.13	s 1.48	12.15 AM 992	\$12.59 PM	
		ТО	6.3	28	56	s 4.38	s 2.06	12.50	s 1.25	
	z702				51		1	1.18	f 1.45	
	z708	ТО	5.8	11	51			1.55	s 2.10	
	<b>z714</b>		5.5	. 8					1 2.30	
	z719	ТО	) GRGROOM 7.2	40	1	s 5.34	42-87	2.47	s 3.00 41-42	
	<b>z727</b>		LARK	21	55	1 5.50	f 3.19	3.20	1 3.35	
5 735.0 108.0	z735	ТО	8.5 CUCONWAY	15	50	1 6.07	1 3.38	4.00	s 3.58	
4 743.5 116.5	. z744		YARNALL.		49	1 6.24	g 3.55	4.40	\$ 4.22	
2 752.2 125.2	<b>z</b> 752		8.7 ROYAL		55	1 6.40	g 4.15	5.20	1 4.45	
759.5 182.5										
2 760.7 133.7	z762	то	1.2	342	88	7.00 AM 86	4.35 PM	6.00 AM	5.10 PM	
	-	LEAVE	133.7	-	-					
			AVERAGE SPEED PER HOUR	-	-	25.5	26.8	12.7	13.1	-
			SCHEDULE TIME	-	-		-[	-1	10.10	-
<u> </u>			)			1	1	1	1	


C. R. I. & P. and C. R. I. & G.-El Paso-Amarillo Division.



с н. С. .

Second Class	FIRST	CLASS				SUB-DIVISION 4			· · · · · · · · · · · ·		FIRST	CLASS	Second
<u>991</u>		41				STATIONS					42		992
ſ			•	L Sks		Time Table No. 8		nce	rillo	มือ			
California Oklahoma Louisiana Gold and Red Ball		Memphis Californian	Capacity of Sidings	Capacity of Other Tracks		May 31, 1925	Station Numbers	. Distance 1 Memphis	Distance from Amarillo	Fuel, Water, Turn Table and Wye	Məmphis Californian		California Memphis Gold Ball Freight
Daily		Daily	Capt	Otho	LEAVE		Stat Nun	M. P. from	Dist	Fuel			
AM 8.00		PM				C. R. I. & G. Ry.					РМ 1.15		PM
8.00 f 8.35	······	4.45	88 50	342 15	DS	TO 6.4 SONCY	2 z 762 z 768	760.7 767.1	6.4	FWTY	1.15 f 1.00		PM 5.35 41 <b>1 4.58</b>
f 9.05		f <b>4.58</b> 992 s 5.10		15		6.4 SONCY 6.8 BUSHLAND	z 775	773.9	13.2	w	\$12.48		f 4.25
\$ 9.40		s 5.25	32	30		WILDORADOTo	) z 783	782.0	21.3		\$12.32		s 3.50
10-10		5.38	6		·	7.4 EVERETT SPUR 5.6	. <b>z 789</b>	789.4	28.7		12.19		3.15
\$10.35		s 5.51	54	<b>6</b> 0	· · ·	VEGA	) z 796	795.0	34.3	WY	s12.09 PM		s 2.50
f10:43		f 5.55 s 6.18	57	20 15		ONTARIO 11.9 ADRIAN	. z 798 D z 810	796.9 808.8	36.7 48.1	F	112.06 AM 991 \$11.45		f 2.30 s 1.50
s <b>i1.45</b> AM 42 12.21 PM		° 6.18 6.30	19	10		6.2	z 815	815.0	54.3		11.33		1.20 991
PM 112.55		1 6.43	52			6.5 BOISE	. z 821	<b>8</b> 21.5	60.8		f11.21		<sup>991</sup> 112.55 PM
s 1.35		s 7.04	65	15	:	10.8 GLENRIOTo 4.6	Z 833	832.3	71.6	<u>w</u>	s11.01		\$12.10
-						C. R. I. & P. Ry.							AM
s 1.55		s 7.14		10		ENDEETo 8.4 BARD	) z 838	836.9	77.2		\$10.51		AM \$11.55
f 2.26 s 2.50		f 7.30 s 7.40	10 65	20		5.0	. z 846 D z 851	845.3 850.3	84.6 89.6		f10.34 s10.22		f11.20 s11.00
3.26		7.57	7	20		8.7 OIL SPUR	. z 859	859.0	98.3		10.05 992		10.20
f 3.56		t 8.09	56		·	6.1 LESBIA 7.4	. <b>z 866</b>	<b>8</b> 65.1	104.4		1 992 1 9.50		f 9.50
4.25		8.20				LAKE JUNCTION	. <b>z 873</b>	872.5	111.8		9.32		9.05
5.00 PM		8.25 PM 1	90	1928	• • •	1.7 TUCUMCARI	) z 875	874.2	113.5	FWTY	9.30 AM		9.00 AM
						113. LEAVE					Daily		Daily
12.5		30.9				AVERAGE SPEED PER HOUR					30.3		13.2
9.00		3.40				SCHEDULE TIME					3.45		8.35

Q. R. I. & P. and C. R. I. & G.-El Paso-Amarillo Division.



6

1. ON SINGLE TRA WARD TRAINS OF TH	CK, EASTWARD TRAIN IE SAME CLASS. (SEE	S ARE SUPERIOR T( GENERAL RULE 71.)	WEST-
2. Trains date from t and 83.)	their initial station on each	sub-division. (See Generation	al Rules 4
2a. Rule 2 will not	apply at Texhoma and Bra	avo.	
ance form "A" unless ot	: leave its initial station of herwise prescribed by time apply at Texhoma and Bra	table rule.	out clear-
4. Train register bo	oks (see General Rule 83a	) are located at	
Herington Yard Office	Bucklin (Sub-division	40a Trains)	Sayre
(Freight Trains)	Dodge City	Amarillo Yard Offic	
Herington Passenger St	ationLiberal	(Freight Trains)	
(Passenger Trains)	Dalhart	Amarillo Passenger	Station
Pratt	Tucumcari	(Passenger Train	ns)
	• • • • • • • • • • • •		· · · ·

4a. A train not scheduled to stop at a register station will be cleared of register by train order. Order to be given before reaching register station, when practicable. In such cases Conductor will register by ticket (Form 1339) and operator will record same in train register.

5. Bulletin boards and General Order books (see General Rule 83 b) are located at

Herington Yard Office	Bucklin	Sayre
Herington Passenger Station	Liberal	Amarillo Yard Office
Hutchinson	Dalhart	Amarillo Passenger Station
Pratt	Tucumcari	

5a. Conductors and Enginemen are not required to consult Bulletin Boards and General Order books at intermediate points on a sub-division.

5b. Conductors and Enginemen running over more than one division must consult Bulletin board and General Order book at the initial point on each division, except where they have consulted the Bulletin board and General Order book of such division at the initial point of run.

6. Standard clocks (see General Rules 3, 3a, 3b and 3c) are located at Herington Yard Office Liberal Sayre Herington Passenger Station Amarillo Yard Office Dalhart Pratt Tucumcari **Amarillo Passenger Station** 

7. Company Surgeons are located as follows:

NAME	LOCATION	OFFICE	RESIDENCE
DR. S. C. PLUMMER,	Chicago, Ill.	1020 LaSalle Station	4539 Oakenwald Ave
Chief Surgeon. DR. A. E. HARRISON, Surgeon and Examiner.	Herington, Kan.	Phone Wabash 3900, Ring 53 Harrison Block. Phone, Mutual 94, City 171.	Phone Oakland 0097 Harrison Block. Mutual 94. City 171
DR. A. ENGBERG, Local Surgeon.	McPherson, Ks.	104 South Main st.	Mutual 94. City 171
DR. J. E. FOLTZ, Local Surgeon.	Hutchinson, Ks.	202 North Main st. Phone 235 W.	1500 North Main st. Phone 255 R.
DE. W. F. BERNSTORF, Local Surgeon and Examiner.	Pratt, Kan.	First National Bank Bldg. 223 So. Main Street. Phone 97.	702 West Third St. Phone 4139,
Da. C. E. PHILLIPS, Local Surgeon and Examiner.	Pratt, Kan.	Citizens Bank Bidg. Phone 362.	524 So. Jackson St. Phone 485.
DR. M. C. JENEINS, Oculist and Aurist.	Pratt, Kan.	First National Bank Building, Phone 492.	301 South High St. Phone 491.
DB. E. M. CARTER, Local Surgeon. DB. T. L. MCCARTHY,	Greensburg, Ks.	Phone 9002.	Phone 9003. N. E. cor. First ave.
Consulting Surgeon. DB. CLAUDE E. MCCARTY,	Dodge City, Kan.	Cor. Second ave. and Chestnut st. Phone 53.	and Locust St. Phone 58.
Local Surgeon DR. C. E. BANDY.	Dodge City, Kan	McCarty & McCarty Hospital. 104 W. Spruce St. Phone 98.	608 West Ccdar St. Phone 71.
Local Surgeon. DR. WM. F. FEE,	Bucklin, Kan. Meade, Kan.	Ballinger Bldg. Phone 158.	Phone 146.
DR. H. W. DAVIS DR. A. M. MOBROW,	Plains, Kan.	Telephone 553	Telephone 552
Local Surgeon and Examiner. DB. B. M. DAY	Liberal, Kan.	Citizens State Bank Bldg., 101 East Second St.	Phone 28.
Oculist and Aurist	Liberal, Kan.	Miller Bldg. Phone 22.	19 South Prospect Phone 187.
DB. D. R. MACLBOD.	Tyrone, Okla.	Rooms 1-2, First Nat. Bank Bldg.	Florence and Sixth. Phone 82 L.
DR. W. J. RISEN,	Hooker, Okla.		
DR. I. H. LAMAR, DR. JOHN W. NORVELL, DR. G. WALLAR DAMAGN	Texhoma, Okla. Stratford, Tex.	Telephone 29.	Telephone 53.
DB. G. WALLAR DAWSON, Surgeon and Examiner,	Dalhart, Tex.	104 Denrock Ave. Phone 11.	

### TIME TABLE RULES

7.	Company	Surgeons,	Continued.
----	---------	-----------	------------

DR. W. A. DAWBON Substitute	Dalhart, Tex.	Trans-Canadian Sanitarium Telephone 11.
DB. G. O. POSEY	Naravisa, N.M.	147 West Martinez st,
DR. M. M. THOMPSON DR. J. M. DOUGHTY	Logan, N.M. Tucumcari, N.M.	Hospital. Phone 50.
DR. W. L. BROWN	El Paso, Tex.	•
DR. H. K. SPEED DR. J. D. WARPORD	Sayre	1st Nat'l Bank Bldg. Phone 31.
DR. J. B. ZEIGLTB	Erick Shamrock	Over Farmers Nat'l Bank. Phone 17. Shamrock Drug Store. Phone 185.
DR. W. C . MONTGOMERY	McLean	Phone 22.
DR. R. T. FOSTER	Groom	Beeson Building. Phone 64.
Dr. I. Rasco Dr. R. S. Killough	Amarillo	Rooms 328 to 335 Blackburn Blg.
Examiner Only	4	Phone 1160 201 to 209 Biackburn Bldg.
	Amarillo	Phone 608.
Dr. F, A. Collins	Vega	Office Phone 31.

7a. Official hospitals are located as follows:

NAME	PLACE	OFFICE LOCATION	TELEPHONE
Herington	Herington, Kan.	Broadway & Oak Streets.	) City 92. ) Mutual 209.
Ninnescah	Pratt. Kansas	112 North Ninnescah	Phone 54
Epworth	Liberal Kan.	524 North Washington St.	Phone 21
St. Anthony San.	Amarillo, Tex.	708 North Polk St.	Phone 150 and 2837
Trans Canadian S	an. Dalhart, Tex.	104 Denrock Avenue	Phone 11

7b. Prompt report must be made of all accidents personal injuries when train is not wrecked-by message to Superintendent, who will promptly advise Claim Department. In case of train wreck, Telegraph Accident Report must be made at once (Form 588) as per instructions thereon. Mail reports of all accidents and casualties must be promptly made. using the following forms according to the instructions thereon, and in the Book of Rules :

Personal Injury Report-(Form G41 or G42 as appropriate.)

Ejectment-(Form 1337). List of Passengers-(Form CT29). Inspection-(Form 704).

Fire Report-(Form MW42).

Stock Report-(Enginemen-Form 1301). Stock Report-(Sectionmen-Form 1251).

7c. SURGICAL ATTENTION. (Passengers and Employés.) Whenever passengers or employes are injured, everything must be done to care for them properly, either calling the Company's nearest surgeon to treat them (and, if seriously injured, calling the nearest competent surgeon to be had, to attend them until the Company's Surgeon can get to the place of the accident), or if they are able to be moved, taking them to the nearest place at which the Company has a surgeon and turning them over to him for care and treatment. If other than a Company Surgeon is called, he is to be advised that he is called for first attention only, beyond which the Company assumes no responsibility for his bill.

(Others.) When persons, not employés or passengers (for example, persons injured at crossings, trespassers, outsiders at work around depots or industries, etc.), are injured, if they are unable to care for themselves and if no friends or others are at hand to care for them, the nearest Company Surgeon should be called, or if he cannot be reached, the nearest other competent surgeon, which surgeon must be advised that he is called for emergency attention only, and that the Company does not assume responsibility for his bill. If trespassers are not taken charge of by friends or others, they should be turned over to the public authorities as soon as possible, and no expense incurred on behalf of the Company except the emergency attention above noted.

7d. Parties calling surgeons should explain fully as possible the nature of injuries so that the surgeon may know what equipment to bring with him.

7e. Claim Agents are located as follows: W. C. CARTLIDGE, Topeka, Kansas; W. P. WILLIAMS, Fort Worth, Texas; G. G. LEWIS, El Reno, Okla.

8. Explanation of characters (see G	eneral Rule 6).
Opposite Stations: "B"—Block Station. "TO"—Train Order Station, "W"—Water Station. "F"—Fuel Station. "T"—Turntable. "Y"—Wye. "UX"—Railroad Crossing not pro-	Opposite Schedule Figures: "\$"-Regular Stop. """-Stop for Meals. "f"-Flag Stop. "g"-Flag Stops for any purpose as spec- ified by time-table rule.
"W"—Water Station. "F"—Fuel Station. "T"—Turntable. "Y"—Wye.	"f"—Flag Stop. "g"—Flag Stops for any purpose as spec-

vation

Telephone 154

Telephone 161.

5th & Locust. Tel. 188

Telephone 48 Telephone 40. Telephone 102.

Telephone 44. Telephone 855.

Telephone 750. Telephone 8.

No. 4 will stop on signal at any station Hutchinson and east, except Lawrence, Kans., to let off Revenue Passengers from California.

No. 11 will stop at Kansas City, Kans., to receive Revenue Passengers for Hutchinson and beyond where train is scheduled to stop.

No. 11 will stop on signal to receive Revenue Passengers for El Paso and beyond. No. 11 will stop on signal at Optima to receive Revenue Passengers for Tucumcari and points west where train is scheduled to stop.

No. 12 will receive Revenue Passengers for Kansas City, Kans., from points Hutchinson and west where train is scheduled to stop.

No. 12 will stop on signal to discharge Revenue passengers from El Paso and beyond, also to receive passengers for St. Louis, Chicago, St. Paul, Minneapolis and beyond. No. 12 will stop on signal at Optima to receive Revenue Passengers for Hutchinson and points east where train is scheduled to stop. No. 12 will stop at any station between Herington and Topeka to discharge Revenue passengers from El Paso-Amarillo Division.

west of Sayre.

No. 3 will stop on signal at any station Hutchinson and east, except Lawrence, Kans., to take on Revenue Passengers for California who have made advance reser-

No. 41 will stop on signal El Reno to Sayre to receive revenue passengers for points west of Sayre, and stop at any station to pick up revenue passengers for El Paso and beyond. No. 41 will stop at any station to receive passengers for California.

No. 42 will stop on signal Sayre to El Reno to discharge revenue passengers from points

No. 42 will stop at any station to discharge passengers from California.

Local freight trains will stop on signal at spur tracks and sidings.

10. Maximum speed shown below must not be exceeded. Other speed restrictions must be fully complied with. ENGINEMEN MUST USE GOOD JUDGMENT AND HANDLE TRAINS AT A SPEED THAT WILL INSURE ABSOLUTE SAFETY.

	Passenger		Freight Trains		
Territory	TANGENT	CURVE	TANGENT	CURVE	
Sub-division 39	55	45	35	25	
Except MP 256 to MP 298	50	40	30	20	
Sub-division 40	55	45	35	25	
Except MP 355 to MP 413	50		35		
Except MP 417 to MP 421	30		20		
Sub-division 40a	30	20	25	20	
Sub-divisions 41 and 5	50	45	35	25	
Subdivisions 6 and 42	55	45	35	25	
Except over Canadian River Bridge	07				
No. 6165	25		10		
Sub-divisions 3 and 4	40	25	25	20	
Except over Red River Bridges and Bridges 8605 and 8628	10		10		
	10		10		
Through yards Pratt, Liberal and Dal- hart	10		10		
Through yard limits Dodge City	6		6		
	0		0		
In or out of junction switches and turn- outs	4		4		
	4		4		
Over railroad crossings at grade inter- locked	25		20		
	20		20		
Except over P. & S. F. Crossing Sub- division 3 MP 759.10	20		10		
	/ 20		10		
Over railroad crossings at grade not in- terlocked	10		10		
Trains hauling dead Engines with main	10		10		
rods down			25	15	
With all rods down			15	10	
Trains hauling steam derricks, pile driv-	·····-································		10	10	
ers, steam shovel, coal hoists, etc.,			20		
Except over Sub-divisions 3 and 4			15		
Engines backing up	15		15		
Light Engines running forward, not to exceed		in sneed			
Trains hauling tank cars (loaded or empt			00		
Frame nauning cank cars (loaded or empt	y) Sub-Div		20		

10a. City ordinance speed limit.

Sub-Division	Town	Speed Per Hour	Sub-Division	Town	Speed Per Hour
39	Ramona	20 miles	40	Bucklin	8 miles
39	Tampa	15 miles	41	Guymon	15 miles
39	Durham	12 miles	3	Sayre	5 miles
39	Hutchinson	6 miles	3	Shamrock	5 miles
40	Greensburg	6 miles	-	0-14110 0 0 m	0

10b. The speed of trains and yard engines must not exceed six (6) miles an hour within the corporate limits of the City of Hutchinson, and while switching over Main street must have a flagman stationed at the street crossing. Freight trains or yard engines must not stop so that Main Street crossing or any part thereof will be blockaded. Passenger trains may blockade Main Street crossing or any part thereof, for a period of time not to exceed three (3) minutes for the purpose of taking water.

10c. All trains and engines reduce speed to five (5) miles per hour between west house track switch and west yard lead switch Amarillo yard, and to' ten (10) miles per hour over Street Railway Crossing on 7th Street west of Amarillo.

12. A train movement authorized by a home interlocking signal (see General Rule 605) is confined to the distance between the outer home signals. A train movement authorized by slow speed signal (General Rule 601-G) when continued beyond the home signal limits into automatic block signal territory, must be made as provided for, on single track, by General Rule 509-A, on double track, by General Rule 509-B.

C. R. I. & P and C R. I. & G .- El Paso-Amarillo Division.

### TIME TABLE RULES — Continued

12a. Railroad crossings at grade are protected by interlocking signals (see General Rules 601 to 676), except as follows:

Sub- Div.	MP Location	Crossing	Remarks	Operated by
39 39 39	217.6 219.3 246.1	A.T.&S.F. Mo.Pac. St.L.&S.F.	Gate normally across St.L.& S.F. track	Trainmen
39 39 39	246.5 236.1 277.6	Mo.Pac. A.T.&S.F. Mo.Pac.	Gate normally across Mo.Pac. track Gate normally across A.T.&S.F. track	Trainmen Trainmen
39	285.5	Mo.Pac.	Gate normally across Mo.Pac. track	Trainmen

All trains approaching these crossings will stop at point designated by Stop Board and not proceed until track is clear, except at crossings shown as equipped with gate, which will be normally set against foreign line track, at which points our trains will approach crossing at speed of not to exceed ten miles per hour and be prepared to stop before reaching the crossing in event it is occupied by foreign line train or gate is set across our track. After engine has passed over the crossing, speed of train may then be increased to maximum speed authorized under time table or other speed restrictions, over interlocked railroad crossings.

13. The following are auxiliary lines (see General Rules 14f and 14g): Herington-Sub-division 39 Tucumcari-Subdivision 4

14. Passengers may be carried on the following freight trains: Last section of local freight trains except in Texas.

15. When locomotives are temporarily detached from standing cars of a train en route on level track, trainmen will apply their air brakes. When on grades, the air brakes must first be released and hand brakes applied at the lower portion of the grade on which cars stand and in sufficient number to insure their standing.

16. Yard Limits are indicated by "Yard Limit" boards (see General Rule 93) at

		The second secon
Herington	Liberal	Sayre
Hutchinson	Dalhart	Erick
Pratt	Logan	Shamrock
Bucklin	Tucumcari	McLean
Dodge City		Amarillo
· ·		

16a. First class trains approaching stations used jointly with other Divisions, if the times of trains of all Divisions using the same track at such stations are not shown on the time tables of all Divisions, shall approach such stations under control prepared to stop should the track be occupied.

16b. All trains and engines passing over Missouri Pacific crossing at Herington will come to full stop and send flagman ahead, and not proceed except on signal from their own flagman.

16c. All trains and engines will move under control between east and west out-side switches in Herington yard. Eastward trains will approach El Paso-Amarillo Division junction in Herington yard under control expecting to find switch against them; also expecting cross over from Salina main line at Walnut Street occupied. Incoming eastward trains will be held responsible for any accident that may happen while approaching Herington passenger station.

16d. Connection has been made with A.T.&S.F. at MP 373-21 on the Dodge City Branch. Dodge City yard limit board is located at a point one-half mile east of this connection, which places A.T.&S.F. junction inside of yard limit, and trains moving in this territory will govern their speed accordingly, anticipating movement of trains on our main line between junctions referred to above and Dodge City proper.

16e. All trains will move under control between passenger depot and Amarillo Division junction at Tucumcari.

16f. Eastward first-class trains will run under control between east yard lead switch and passenger station at Sayre, looking out for Pan Handle Division trains entering yard.

- 22. At Dalhart interlocking, following whistle signals will designate route desired: Main line-One long.
  - South wye-Two long, one short,
  - North wye-Two long, three short.

At Amarillo:

81. Minimum clearance of bridges, tunnels, etc.: Height, 18 ft. 9 in.; width, 11 ft. 4 in. All employes are hereby notified that it is dangerous to stand erect upon cars, especially cars of extraordinary height, while passing over, through or under the following named bridges or viaducts (see General Rule 702):

31a. All employes are hereby notified that it is dangerous to stand on the steps or other parts of a pilot of a locomotive while in motion, (see General Rule 702.) Enginemen are required to assist in the observance of this rule.

32. Track scales are located at:

Location	Length	Capacity	Location	Length	Capacity
Herington	46 feet	100 tons	Liberal	46 feet	100 tons
Hutchinson	46 feet	100 tons	Dalhart	40 feet	100 tons
Pratt	46 feet	100 tons	Tucumcari	46 feet	100 tons
Amarillo	46 feet	100 tons	Sayre	40 feet	100 tons

Sub- Div.	MP	Name	Car Capy.
40	381.0	Cudahy Spur	2
40	392.0	Garlow Spur	

36. Lights on train order signals will not be displayed when train order offices are closed (see General Rule 221).

37. Derails have been located on various tracks. All employes must familiarize themselves with location and method of proper operation (see General Rule 104b).

ing severe storms:

Notify Train Dispatcher promptly nature and extent of storm. Call Section Foreman, if not on duty. If so advised by Section Foreman, hold trains until it is known track is safe.

Have section patrolled day or night. Call Operator, if none on duty, and ascertain time trains will pass over section; time patrol as near fifteen (15) minutes ahead of train as possible. If necessary to hold train to patrol track, notify Operator to do so. Report promptly to Roadmaster and Train Dispatcher condition of track and speed limit. DO NOT WAIT TO BE CALLED.

Bring train under control and proceed through territory affected by storm at a rate of speed that will insure safety; notify Train Dispatcher condition of track. If unable to communicate with Dispatcher or Section Foreman and there is a doubt as to it being safe to move, take siding and wait for instructions or until advised track is safe.

On receipt of report of storm, notify trains liable to be affected; see that Superintendent, Division Engineer, and Roadmaster are properly notified and that Section Foremen are patrolling track, and get all information necessary to protect safe movement of trains quickly as possible. If necessary, have Operator call Section Foreman.

Main Line-one long.

Siding-one short, one long.

Industry-two short, one long, one short.

Transfer-three short, one long.

Cannot take-one short, one long, one short. Yard to Main Line-one long, one short, one long.

Main Line to Packing House-one long, one short.

Yard to Packing House-two short, one long.

Sub-division 39, Iron bridge at MP 235-30, will not clear man on side of car or with feet hanging over side of flat car or out of door of box car.

Derrick frames over Case track Amarillo yard, one located between Fillmore and Taylor Streets and one located at Case platform between Polk and Tyler Streets, will not clear a man on top of a car or on side of a car.

35. Industrial or spur tracks between stations are located at:

39. Precautions to be taken to insure safe train operation during and follow-

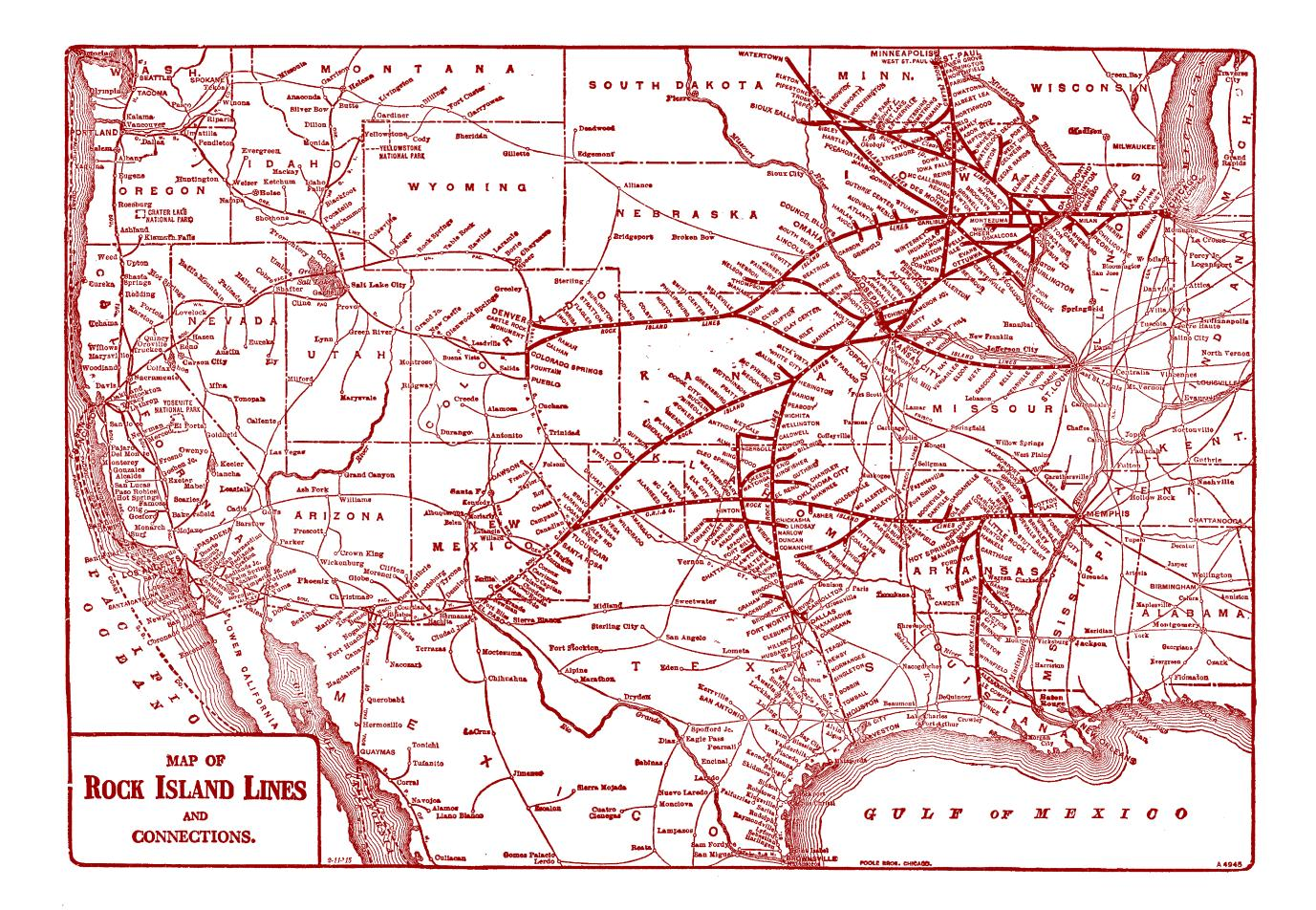
#### **OPERATORS**

### SECTION FOREMEN

### TRAINMEN AND ENGINEMEN

#### **TRAIN DISPATCHER**

				TIME	TABLE	RULES	Continued.				
		40. The following hou	urs of duty will be observed at	Train Order Stations,	subject to change I	by General Order. When	so changed all concerned will n	ote the change in penci	on their copy of t	he Time Table.	···· · ·
STATION	Occupation	Regular Hours Week Days	Regular Hours Sundays–Holidays	STATION	Occupation	Regular Hours Week Days	Regular Hours Sundays–Holidays	STATION	Occupation	Regular Hours Week Days	Regul <b>ar</b> Hours Sundays-Holidays
		From To	From To			From To	From To			From To	From To
	1st trick. 2d trick. 3d trick.	8:00 am 4:00 pm 4:00 pm 12:00 mid. 12:00 mid. 8:00 am	8:00 am 4:00 pm 4:00 pm 12:00 mid. 12:00 mid. 8:00 am	Greensburg	1st trick. 2d trick. 3d trick.	8:00 am 4:00 pm 4:00 pm 12:00 mid. 12:00 mid. 8:00 am	8:00 am 4:00 pm 4:00 pm 12:00 mid. 12:00 mid. 8:00 am	Dalhart	1st trick. 2d trick. 3d trick.	8:00 am 4:00 pm 4:00 pm 12:00 mid. 12:00 mid. 8:00 am	8:00 am 4:00 pm 4:00 pm 12:00 mid. 12:00 mid. 8:00 am
	Agent and Tel. 2d trick.	8:00 am 4:00 pm 4:00 pm 12:00 mid.	11:00 am 4:00 pm 4:00 pm 6:00 pm	Mullinville	Agent and Tel.	7:00 am 4:00 pm	9:30 am 11:30 am	Middlewater	Agent and Tel.	8:30 am 5:30 pm	Closed
	3d trick.	12:00 mid. 8:00 am	1:00 am 5:00 am	Bucklin	1st trick.	8:00 am 4:00 pm	8:00 am 4:00 pm	Romero	Agent and Tel.	8:30 am 5:30 pm	10:00 am 12:00 noon
Campa	Agent and Tel.	8:00 am 5:00 pm	12:00 noon 3:00 pm		2d trick. 3d trick.	4:00 pm 12:00 mid. 12:00 mid. 8:00 am	4:00 pm 12:00 mid. 12:00 mid. 8:00 am	Naravisa	1st trick.	8:00 am 4:00 pm	8:00 am 4:00 pm
Durham	Agent and Tel. 2d trick.	8:00 am 4:00 pm 4:00 pm 12:00 mid.	8:00 am 4:00 pm 4:00 pm 6:00 pm	Ford	Agent and Tel.	8:30 am 5:45 pm	Closed		2d trick. 3d trick.	4:00 pm 12:00 mid. 12:00 mid. 8:00 am	4:00 pm 12:00 mid. 12:00 mid. 8:00 am
	3d trick.	12:00 mid. 8:00 am	12:00 mid 6:00 am	Dodge City	Agent and Tel.	8:00 am 5:00 pm	9:00 am 11:00 am	Logan	Agent and Tel.	8:30 am 5:30 pm	9:30 am 11:30 am
Canton	Agent and Tel.	8:30 am 5:30 pm	10:00 am 12:00 noon 1:00 pm 3:00 pm	Kingsdown	Agent and Tel.	7:15 am 4:15 pm	9:30 am 11:30 am	Tucumcari	1st trick.	8:00 am 4:00 pm	8:00 am 4:00 pm
Galva	Agent and Tel.	8:30 am 5:30 pm	8:30 am 5:30 pm	Bloom	Agent and Tel.	7:30 am 4:30 pm	9:30 am 11:30 am		2d trick. 3d trick.	4:00 pm 12:00 mid. 12:00 mid. 8:00 am	4:00 pm 12:00 mid. 12:00 mid. 8:00 am
McPherson	1st trick. 2d trick. 3d trick.	7:00 am 3:00 pm 3:00 pm 11:00 pm 11:00 pm 7:00 am	7:00 am 3:00 pm 3:00 pm 11:00 pm 11:00 pm 7:00 am	Mineola	1st trick. 2d trick. 3d trick.	8:00 am 4:00 pm 4:00 pm 12:00 mid. 12:00 mid. 8:00 am	8:00 am 12:00 noon 5:30 pm 11:30 pm 12:00 mid. 2:00 am	Sayre	1st trick. 2d trick. 3d trick.	8:00 am 4:00 pm 4:00 pm 12:00 mid. 12:00 mid. 8:00 am	8:00 am 4:00 pm 4:00 pm 12:00 mid. 12:00 mid. 8:00 am
Groveland	Agent and Tel.	8:30 am 5:30 pm	9:30 am 11:30 am 2:30 pm 5:30 pm	Fowler	Agent and Tel.	8:00 am 5:00 pm	5:00 am 8:00 am 10:30 am 12:30 pm	Erick	Agent and Tel. 2d trick.	8:00 am 4:00 pm	8:00 am 4:00 pm
nman	Agent and Tel.	8:30 am 5:30 pm	9:00 am 11:00 am	Meade	1st trick.	8:00 am 4:00 pm	8:00 am 1:00 pm	Texola	Agent and Tel.	8:00 pm 4:00 am 8:30 am 6:30 pm	8:00 pm 4:00 am 11:30 am 1:30 pm
Medora	Agent and Tel. 2d trick.	8:00 am 4:00 pm 4:00 pm 12:00 mid.	8:00 am 4:00 pm		2d trick. 3d trick.	4:00 pm 12:00 mid. 12:00 mid. 8:00 am	4:00 pm 12:00 mid. 12:00 mid. 2:00 am 5:00 am 8:00 am	Benonine	Agent and Tel.		4:30 pm 6:30 pm
	3d trick.	12:00 mid. 8:00 am	4:00 pm 7:00 pm 12:00 mid. 2:00 am 6:00 am 8:00 am	Plains	Agent and Tel.	8:00 am 4:00 pm	8:00 am 1:00 pm	Shamrock	1st Trick	8:30 am 6:30 pm 9:30 am 5:30 pm	Closed
Hutchinson	1st trick.	8:00 am 4:00 pm	8:00 am 4:00 pm		2d trick.	4:00 pm 12:00 mid.	4:00 pm 6:00 pm 8:00 pm 11:00 pm		2d Trick	10:00 pm 6:00 am	12:30 pm 5:30 pm 10:00 pm 6:00 am
	2d trick. 3d trick.	4:00 pm 12:00 mid. 12:00 mid. 8:00 am	4:00 pm 12:00 mid. 12:00 mid. 8:00 am		3d trick.	12:00 mid. 8:00 am	12:00 mid. 8:00 am	Ramsdell	Agent and Tel.	8:30 am 5:30 pm	Closed
	Agent and Tel.	8:00 am 5:00 pm	8:00 am 10:00 am	Kismet	Agent and Tel.	8:30 am 5:30 pm	11:00 am 1:00 pm	McLean	2d trick. 3d trick.	8:00 am 4:00 pm 4:00 pm 12:00 mid. 12:00 mid. 8:00 am	8:00 am 4:00 pm 4:00 pm 12:00 mid 12:00 mid. 8:00 am
Arlington	1st trick. 2d trick.	8:00 am 4:00 pm 4:00 pm 12:00 mid.	8:00 am 4:00 pm 4:00 pm 7:30 pm	Arkalon	Agent and Tel.	8:30 am 5:30 pm	3:30 pm 5:30 pm	Alanreed	Agent and Tel.	8:30 am 5:30 pm	2:00 pm 4:30 pm
	3d trick.	12:00 mid. 8:00 am	8:30 pm 10:30 pm 12:00 mid. 2:00 am			8.30 am 5.30 pm	12:30 pm 2:30 pm	Jericho	Agent and Tel.	8:30 am 5:30 pm	Closed
			6:00 am 8:00 am	Liberal	1st trick. 2d trick.	8:00 am 4:00 pm 4:00 pm 12:00 mid.	8:00 am 4:00 pm 4:00 pm 12:00 mid.	Groom	Agent and Tel. 2d trick.	8:30 am 4:30 pm	2:00 pm 4:00 pm
Langdon	Agent and Tel.	7:00 am 4:00 pm	7:00 am 12 noon		3d trick.	12:00 mid. 8:00 am	12:00 mid. 8:00 am	Conway	Agent and Tel.	2:00 pm 10:00 pm 8:00 am 5:00 pm	8:00 pm 10:00 pm 2:15 pm 4:15 pm
	Agent and Tel.	7:00 am 4:00 pm	7:00 am 12:00 noon	Tyrone	Agent and Tel.	8:30 am 5:30 pm	1:45 pm 3:45 pm	Amarillo	1st trick.	8:00 am 4:00 pm	8:00 am 4:00 pm
Preston	Agent and Tel. 2d trick. 3d trick.	8:00 am 4:00 pm 4:00 pm 12:00 mid. 12:00 mid. 8:00 am	8:00 am 12 noon 4:00 pm 12:00 mid 12:00 mid. 8:00 am	Hooker	lst trick.	8:30 am 5:30 pm	2:00 pm 4:00 pm		2d trick. 3d trick.	4:00 pm 12:00 mid. 12:00 mid. 8:00 am	4:00 pm 12:00 mid. 12:00 mid. 8:00 am
	Aront 1 m 1	0.00	0.00 10.00	Optima	Agent and Tel.	8:30 am 5:30 pm	1:45 pm 3:45 pm	Wildorado	Agent and Tel.	8:30 am 5:30 pm	12:00 noon 5:30 pm
	Agent and Tel.	8:00 am 5:00 pm	8:00 am 10:30 am	Guymon	1st trick. 2d trick.	10:00 am 6:00 pm 10:00 pm 6:00 am	2:00 pm 4:00 pm 10:00 pm 6:00 pm	Vega   Adrian	Agent and Tel. Agent and Tel.	8:30 am 6:00 pm	12:00 noon 6:00 pm
	1st trick. 2d trick.	8:00 am 4:00 pm 4:00 pm 12:00 mid.	8:00 am 4:00 pm 4:00 pm 12:00 mid.			·	10:00 pm 6:00 am	Aurian	Agent and Tel.	8:30 am 6:30 pm	11:30 am 1:30 pm 5:30 pm 7:30 pm
	3d trick. Agent and Tel.	12:00 mid. 8:00 am 7:30 am 4:30 pm	12:00 mid. 8:00 am 7:45 am 10:45 am	Goodwell	Agent and Tel.	8:30 am 5:30 pm	2:00 pm 4:00 pm	Glen Rio	Agent and Tel.	8:30 am 5:30 pm	10:30 am 12:30 pm 5:30 pm 7:30 pm
	Agent and Tel.	8:00 am 4:00 pm	7:45 am 10:45 am	Texhoma	1st trick 2d trick.	9:00 am 5:00 pm 9:00 pm 5:00 am	1:15 pm 4:15 pm 9:00 pm 5:00 am	Endee	Agent and Tel.	8:30 am 5:30 pm	10:30 am 12:30 pm 5:30 pm 7:30 pm
Taviland	2d trick.	4:00 pm 12:00 mid. 7:30 am 4:30 pm	6:00 pm 9:00 pm 7:30 am 10:30 am	Stratford	Agent and Tel. 2d trick.	8:40 am 4:40 pm 9:30 pm 5:30 am	1:15 pm 4:15 pm 9:30 pm 5:30 am	San Jon	Agent and Tel.	8:00 am 5:00 pm	10:00 am 12:00 noon 7:00 pm 9:00 pm



.